VOORHEES COLLEGE, VELLORE Students Satisfaction Survey



2019-20

The feedback from the students were taken in the form of questionnaire, around 20 questions were framed and collected from 1988 students from Voorhees College Vellore randomly comprising all of the departments. The feedback was collected from entire college. Around 87 of the total respondents had expressed Excellent and Good to the syllabus covered. Around 87, 82 and 85 had given Excellent and Good to the teacher's preparation to the class, for the communication and Approach inside the class. Majority of the respondents around 82 had said that the internal evaluation was fair and enough by the teacher and it was Excellent and Good.

The assignments by the students were discussed well enough and 82 percent of the students have said Excellent and Good. Around 81, 82 and 81 percentage of the respondents had given Excellent and Good about the institution activities in the field of promoting internship, field visit opportunities, teaching and mentoring process and multiple opportunities to learn and grow.

More than 80 percent of the respondents had said Excellent and Good about the teachers' activities like mentoring, follow-up, identifying strengths and encouraging the students. Majority of the respondents had given good feedback like Excellent and Good for the teachers who were using students' centric methods, encouraging them to extracurricular activities and problem-solving methodology. Regarding the soft skills and employability skills, majority of the students agreed with excellent and good.

About 75 of the respondents had given Excellent and Good for the ICT tools used by the teacher. The rating for the overall quality if teaching-learning process was rated as Excellent and Good. Less than 5 percentage of the total respondents were given Fair rating to the questions regarding the Institution, Teacher's performance, opportunities and skills. Less than 1 percent of the total respondents had given Poor rating to the college activities.

D. Jar

Coordinator – IQAC Dr. D. JAIKUMAR, M.Sc., M.Phil., M.Ed., Ph.D., IQAC Co-ordinator & HOD of Physics, Voorhees College, Vellore - 632 001. Tamilnadu.

Principal i/c Principal Incharge VOORHEES COLLEGE VELLORE-632001

How much of the syllabus was covered in the class?

Parameter	No of Respondents	Percentage
Strongly Agree	1207	60.71
Agree	536	26.96
Neutral	210	10.56
Disagree	30	1.51
strongly Disagree	5	0.25
Total	1988	100

How well did the teacher prepare for the classes?

Parameter	No of Respondents	Percentage
Strongly Agree	977	49.14
Agree	748	37.63
Neutral	223	11.22
Disagree	32	1.61
strongly Disagree	8	0.40
Total	1988	100.00

How well were the teachers able to communicate?

Parameter	No of Respondents	Percentage
Strongly Agree	1126	56.64
Agree	536	26.96
Neutral	279	14.03
Disagree	42	2.11
strongly Disagree	5	0.25
Total	1988	100

he teacher's approach to teaching can best be described as:

Parameter	No of Respondents	Percentage
Strongly Agree	1050	52.82
Agree	661	33.25
Neutral	200	10.06
Disagree	70	3.52
strongly Disagree	7	0.35
Total	1988	100

Parameter	No of Respondents	Percentage
Strongly Agree	1076	54.12
Agree	565	28.42
Neutral	280	14.08
Disagree	50	2.52
strongly Disagree	17	0.86
Total	1988	100.00

Fairness of the internal evaluation process by the teachers

Was your performance in assignments discussed with you?

Parameter	No of Respondents	Percentage
Strongly Agree	1017	51.16
Agree	613	30.84
Neutral	272	13.68
Disagree	71	3.57
strongly Disagree	15	0.75
Total	1988	100

The institute takes active interest in promoting internship, student exchange, and field visit opportunities for students.

Parameter	No of Respondents	Percentage
Strongly Agree	1026	51.61
Agree	602	30.28
Neutral	287	14.44
Disagree	59	2.97
strongly Disagree	14	0.70
Total	1988	100

The teaching and mentoring process in your institution facilities you in cognitive, social and emotional growth

Parameter	No of Respondents	Percentage
Strongly Agree	915	46.03
Agree	711	35.76
Neutral	279	14.03
Disagree	72	3.62
strongly Disagree	11	0.55
Total	1988	100

Parameter	No of Respondents	Percentage
Strongly Agree	1007	50.65
Agree	635	31.94
Neutral	271	13.63
Disagree	63	3.17
strongly Disagree	12	0.60
Total	1988	100

The institution provides multiple opportunities to learn and grow.

Teachers inform you about your expected competencies, course outcomes and programme outcomes.

Parameter	No of Respondents	Percentage
Strongly Agree	973	48.94
Agree	662	33.30
Neutral	259	13.03
Disagree	59	2.97
strongly Disagree	35	1.76
Total	1988	100

Your mentor does a necessary follow-up with an assigned task to you.

Parameter	No of Respondents	Percentage
Strongly Agree	1016	51.11
Agree	597	30.03
Neutral	286	14.39
Disagree	72	3.62
strongly Disagree	17	0.86
Total	1988	100

The teachers illustrate the concepts through examples and applications.

Parameter	No of Respondents	Percentage
Strongly Agree	1015	51.06
Agree	645	32.44
Neutral	268	13.48
Disagree	52	2.62
strongly Disagree	8	0.40
Total	1988	100

Parameter	No of Respondents	Percentage
Strongly Agree	1036	52.11
Agree	576	28.97
Neutral	294	14.79
Disagree	63	3.17
strongly Disagree	19	0.96
Total	1988	100

The teachers identify your strengths and encourage you with providing right level of challenges.

Teachers are able to identify your weakness and help you to overcome them.

Parameter	No of Respondents	Percentage
Strongly Agree	1027	51.66
Agree	600	30.18
Neutral	278	13.98
Disagree	70	3.52
strongly Disagree	13	0.65
Total	1988	100

The institution makes effort to engage students in the monitoring, review and continuous quality improvement of the teaching learning process.

Parameter	No of Respondents	Percentage
Strongly Agree	1008	50.70
Agree	618	31.09
Neutral	282	14.19
Disagree	68	3.42
strongly Disagree	12	0.60
Total	1988	100

The institute/ teachers use student centric methods, such as experiential learning, participative learning and problem-solving methodologies for enhancing learning experiences.

Parameter	No of Respondents	Percentage
Strongly Agree	981	49.35
Agree	636	31.99
Neutral	298	14.99
Disagree	57	2.87
strongly Disagree	16	0.80
Total	1988	100

Parameter	No of Respondents	Percentage
Strongly Agree	1096	55.13
Agree	519	26.11
Neutral	265	13.33
Disagree	79	3.97
strongly Disagree	29	1.46
Total	1988	100

Teachers encourage you to participate in extracurricular activities.

Efforts are made by the institute / teachers to inculcate soft skills, life skills and employability skills to make you ready for the world of work

Parameter	No of Respondents	Percentage
Strongly Agree	930	46.78
Agree	687	34.56
Neutral	286	14.39
Disagree	62	3.12
strongly Disagree	23	1.16
Total	1988	100

What percentage of teachers use ICT tools such as LCD projector, multimedia, etc. while teaching.

Parameter	No of Respondents	Percentage
Strongly Agree	932	46.88
Agree	639	32.14
Neutral	289	14.54
Disagree	88	4.43
strongly Disagree	40	2.01
Total	1988	100

The overall quality of teaching-learning process in your institute is very good.

Parameter	No of Respondents	Percentage
Strongly Agree	1025	51.56
Agree	624	31.39
Neutral	255	12.83
Disagree	60	3.02
strongly Disagree	24	1.21
Total	1988	100

About 51.9 % of the total respondents expressed Agree, 46.2 % have expressed Strongly Agree and 1.9 % had said Agree for the indication about the objectives of the syllabus

For the survey about the syllabus provide freedom to adopt new techniques/strategies of teaching and assessment of students. 53.8 % of the total respondents expressed Agree, 38.5 % have expressed Strongly Agree and less than 10 % had said Neutral and less than 2 % said Disagree.

Nearly 53.8 % of the total respondents expressed Agree, 36.5 % have expressed Strongly Agree and 9.6 % had said Neutral for the feedback about the subject syllabus are interesting for the majority of students.

Around 40.4 % of the total respondents expressed Agree, 30.8 % have expressed Strongly Agree, 25 % had said Neutral and less than 5 % had said Disagree for the syllabus designed to bridge the gap between theory and practical.

About the syllabus designed to bridge the gap between academics and industry, nearly 42.3 % of the total respondents expressed Agree, 26.9 % have expressed Strongly Agree, 26.9 % had said Neutral and less than 5 % had said Disagree

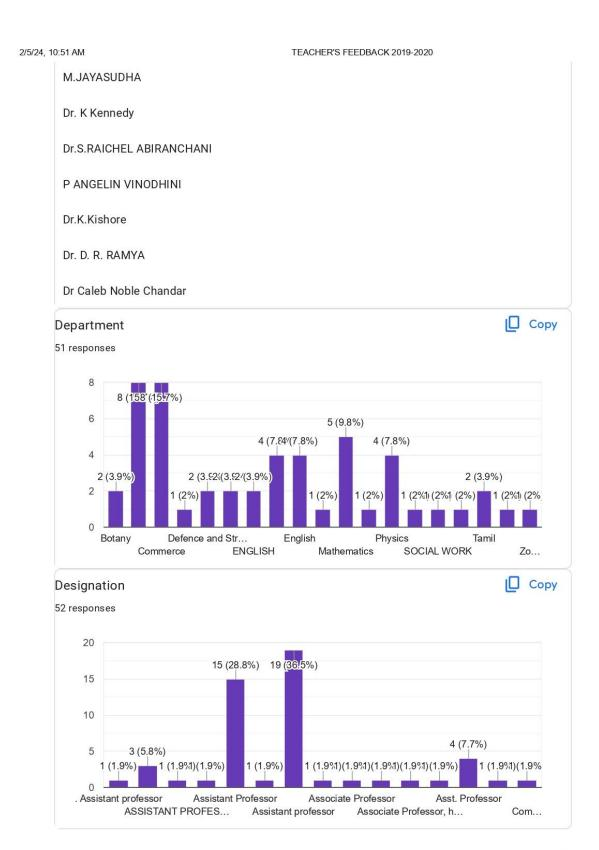
Nearly 46.2 % of the total respondents expressed Agree, 32.7 % have expressed Strongly Agree, 17.3 % had said Neutral and less than 5% had said Disagree for the syllabus designed in a way to improve employability index.

For the size of syllabus in terms of the load on the students, 46.1% of the total respondents have rated "3", 23 % of the total respondents have rated "2", around 27.1 % of the respondents have rated "4" and less than 5 % rated "1".

Nearly 31.1 % of the total respondents have rated "3", 30.8 % of the total respondents have rated "2", around 38.5 % of the respondents have rated "4" and less than 5 % rated "1" for the evaluation scheme designed for each of the course.

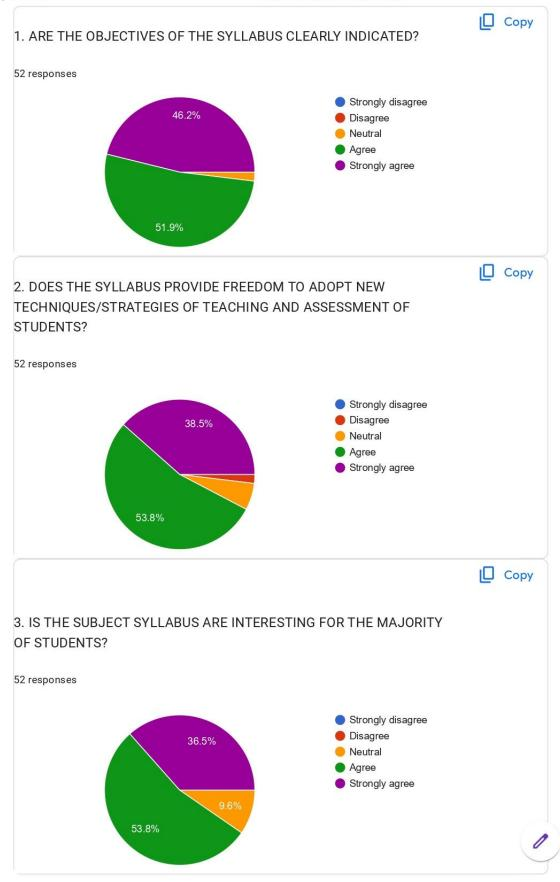
For the feedback about the allocation of the credits and contact hours of the course.33.1 % of the total respondents have rated "3", 28.8 % of the total respondents have rated "2", around 38.1 % of the respondents have rated "4".

Around 29 % of the total respondents have rated "3", 24.5 % of the total respondents have rated "2", around 40.6% of the respondents have rated "4" 2% have rate "0" and less than 5 % rated "1" for the percentage of courses having laboratory components and the domain used for designing the experiments for the laboratory components.

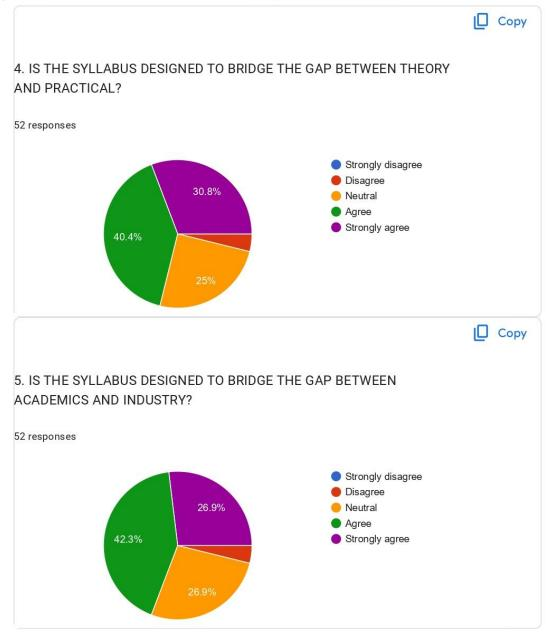


https://docs.google.com/forms/d/1zyfc_lbDaBF-Dw6olObdSdMuW0mBtwruoujpy7HibVo/viewanalytics

0

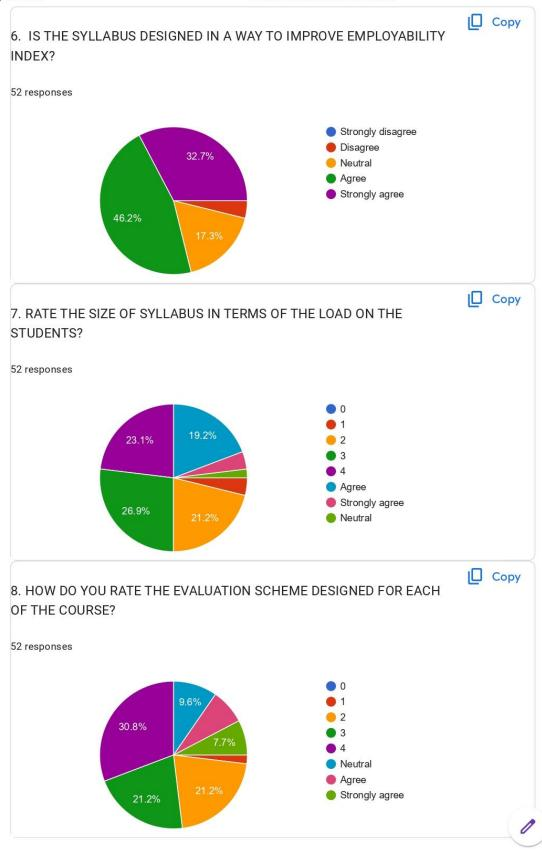


 $https://docs.google.com/forms/d/1zyfc_lbDaBF-Dw6olObdSdMuW0mBtwruoujpy7HibVo/viewanalytics$

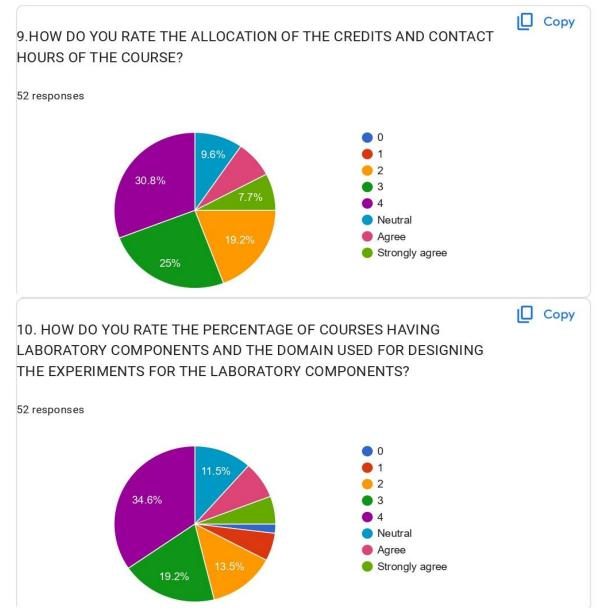




 $https://docs.google.com/forms/d/1zyfc_lbDaBF-Dw6olObdSdMuW0mBtwruoujpy7HibVo/viewanalytics$



https://docs.google.com/forms/d/1zyfc_lbDaBF-Dw6olObdSdMuW0mBtwruoujpy7HibVo/viewanalytics



This content is neither created nor endorsed by Google. Report Abuse - Terms of Service - Privacy Policy.

Google Forms



ALUMNI FEEDBACK 2019-2020

Nearly 50% of the respondents had expressed "Good", 33.3% expressed "Excellent" and 16.7% had said "Poor" for the feedback about the Admission Procedure/Fee structure/Environment/Infrastructure & Lab facilities/Faculty/Project Guidance

Regarding the Quality of support material/Training & Placement/Library/Canteen Facilities/Hostel Facilities/Overall Rating of the College/Alumni Association/Network of Old Friends, 66.7% of the respondents had expressed "Good", 16.7% expressed "Excellent" and 16.67% had said "Poor"

Around 50% of the respondents had expressed "Good", 16.67% expressed "Excellent",16.67 % had said "Fair" and 16.67 % had said "Poor" For the Caliber of students passing out of this College/Professional courses and their suitability to the industry/Learning experience in terms of their/relevance to the real-life application/Significance of the course(s) that you learnt in relation to your current job.

Relating to the feedback about to educate students for graduate and postgraduate programmes and to succeed in their chosen/related fields, 50% of the respondents had expressed "Excellent", 33.3% expressed "Good" and 16.7 % had said "Poor"

Regarding to provide students with sound knowledge in their chosen area, 50% of the respondents had expressed "Good", 33.3% expressed "Excellent" and 16.7% had said "Poor".

About the feedback to train students with knowledge relating to an array of professional fields undertaken so as to comprehend, analyze, design, and create innovative products and find solutions to improve the quality of life, 66.7% of the respondents had expressed "Good", 16.67% expressed "Excellent", 16.67% had expressed "Poor"

About to create professionally superior and ethically strong global manpower and to uphold moral Values. With effective communication skills, teamwork skills, multidisciplinary approach, and an ability to improve the quality of life, 33.3% of the respondents had expressed "Good", 50% expressed "Excellent" and 16.7% had said "Poor"

Nearly 16.7% of the respondents had expressed "Good", 50% expressed "Excellent", 16.7% had said "Fair" and 16.7% had said "Poor" for the feedback to create an intellectual environment for research and development aware of emerging technologies leading to continual learning needed for a successful professional career, to create a Centre of excellence develop technocrats and business leaders.

About the feel proud to be associated with Voorhees College as an Alumnus, 100% of the respondents had expressed "Excellent".

About the rating of development activities organized by the Department/College for your overall development, 50% of the respondents expressed as "4" and 16.7% had said "5", "1" and "3" respectively.

Regarding willingness to contribute to the development of the college/Department, 66.7% of the respondents had expressed "MAY BE' and 33.3% expressed "YES".

About the grievances properly handled at the Department/college, 33.3% of the respondents had expressed "YES", 33.3% expressed "MAY BE' and 33.3% expressed "NO".

Around 50% of the respondents had expressed "Good", 33.3% expressed "Excellent" and 16.7 % had said "Average" for the feedback on the Laboratories & Equipment/Library/Seminar/Reading Room/Computer Facilities/Internet & Wi-Fi/Sports and Cultural facilities/Classrooms.

Relating to the sufficient know-how (both in theory and practice) at VCV, 16.7% of the respondents had expressed "YES", 66.7% expressed "MAY BE' and 16.6% expressed "NO".

About the feedback of the education imparted at VCV useful and relevant in your present job, 50% of the respondents had expressed "YES", 33.3% expressed "MAY BE' and 16.7% expressed "NO".

For the feedback on Teaching & Non-Teaching Staff cooperative, 83.3% of the respondents had expressed "YES" and 16.7% expressed "NO".

Relating to the Industry Oriented Projects (if applicable)/Seminars & Workshop/Guest Lectures/Special Training Classes for bridging Industry/Academic gap, 50% of the respondents had expressed "Good" and 50% expressed it as "Excellent.

Around 66.7% of the respondents had expressed "YES" and 33.3% expressed "NO" for the feedback on the ample campus opportunity in Training & Placement (T & P) Cell,

Regarding the Placement Cell providing sufficient off campus placement opportunities, 65% of the respondents had expressed "YES" and 35% expressed "NO".

About the Career counselling and guidance for higher studies from Placement Cell, 66.7% of the respondents had expressed "YES" and 33.3% expressed "NO".

For the feedback about the invitation to deliver a Guest Lecture/a Special Talk/a Motivational Session for your juniors, 100% of the respondents had expressed "YES.

About joining the Department/College Alumni Association, 100% of the respondents had expressed "YES".

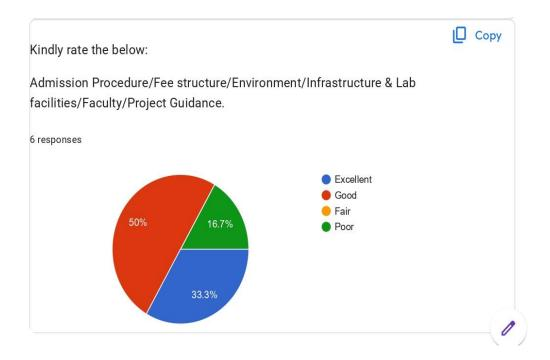
Around 50% of the respondents had expressed "YES" and 50% expressed "NO" relating to the participation in any Alumni meet as of now organized by your parent department,

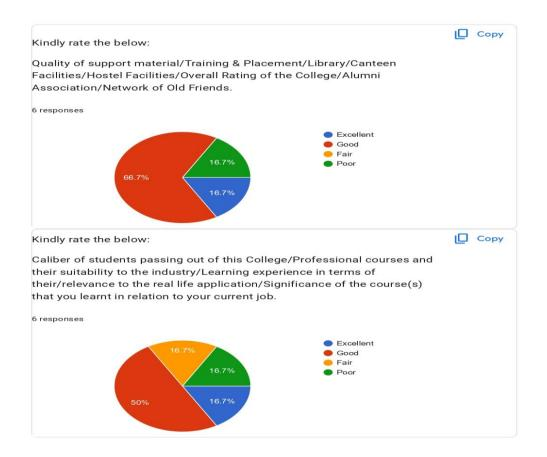
About receiving communications from the College/parent department through Mails/ Calls/SMS etc., 83.3% of the respondents had expressed "YES" and 16.7% expressed "NO".

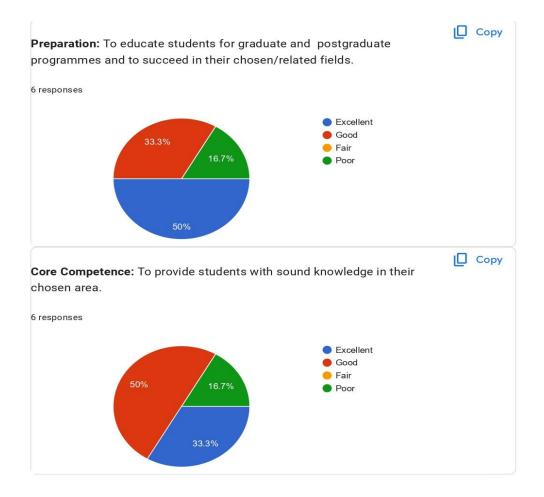
About the Relevance of VCV curriculum in your Job/Need any change in curriculum and syllabi, 83.3% of the respondents had expressed "YES" and 16.7% expressed "NO".

Exactly 100% of the respondents had expressed "YES" for the feedback on the Improvements in teaching and learning Process,

About the vision for the College/ contribution to the College, 83.3 of the respondents had expressed "YES" and 16.7% expressed "NO".







Breadth: To train students with knowledge relating to an array of professional fields undertaken so as to comprehend, analyze, design, and create innovative products and find solutions to improve the quality of life.

