#### STUDENTS FEEDBACK 2020-21 FOR UG

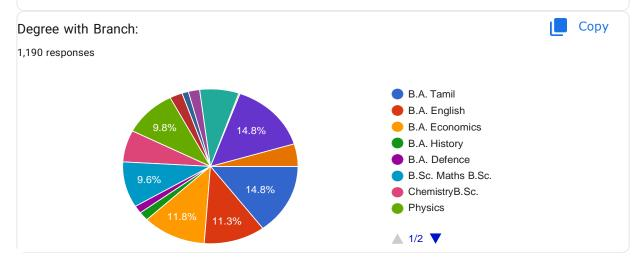
The Student feedback for 2020-21 (Under-graduate) was collected from 1190 students of Voorhees College, Vellore. Among the total respondents 78% constitutes male and 22 % constitutes female. Around 71% of the total respondents agreed "Very Good" &"Good" and 24 % agreed for "Excellent" for the Syllabus covered in the class. More than 65% of the students had said "Very Good" & "Good" and around 24% had said "Excellent" for the understanding the subject and satisfaction of internal evaluation. Regarding to the study materials sent through Google/social media platform, nearly 70 % expressed "Very Good" &"Good" and 26% expressed "Excellent". Around 68% of the students had said "Very Good" & "Good" and 26% of the students had said "Excellent" towards the student-teacher interaction, clearing doubts and process of assignment submission & examination through online teaching and learning. 71% of respondents had expressed "Very Good" & "Good" and 23 % said "Excellent" for discussion of performance in assignments. Nearly 80%, 71% and 80% of respondent had said "Very Good" & "Good" and 20%,21% & 22% had said "Excellent" for promoting Internship, Field Visit Opportunities, Teaching & mentoring process, Multiple opportunities to grow by the institution. 80% of the respondents agreed "Very Good" & "Good" and 23.4% have agreed "Excellent" for teacher's information about expected competencies, course outcomes and program outcomes. Majority of the students agreed with "Very Good" &"Good" and 20.6 % have agreed with "Excellent" for the assigned task and follow up by the mentor.

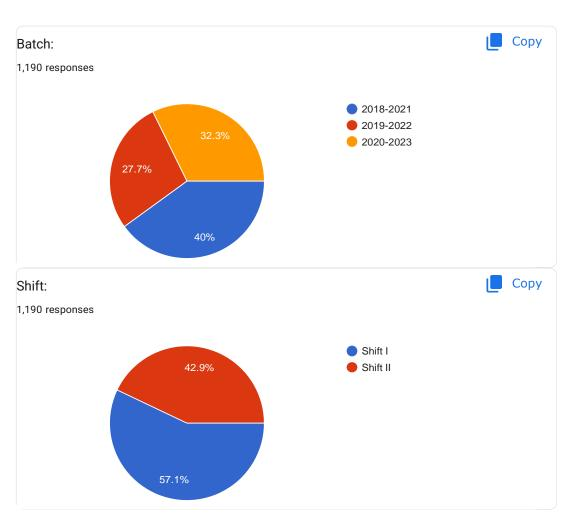
Nearly 68.6%, 67% and 67% of the respondents expressed "Very Good" &"Good" and 24%,26% & 23.4% of the respondents expressed "Excellent" for the teachers illustration concepts and identification of students strength, encouragement, weakness help to overcome them. Around 70% of the respondents agreed to "Very Good" &"Good" and 21.7% &22.5% have agreed to "Excellent" towards the institution efforts in monitoring students, quality improvements and usage of students centric methods. 65% of the respondents said "Very Good" &"Good" and 26.7% said "Excellent" for the encouragement by the teachers, to inculcate soft & life Skills is around 70% of the total respondents agreed "Very Good" &"Good" and 22% agreed "Excellent". ICT tools used by the teachers, 63% of the respondents rated "Very Good" &"Good" and 19.6% said "Excellent". Overall quality of Teaching-Learning process in institute, 69% are "Very Good" &"Good" and 25% are "Excellent". Around 6% of the respondents had agreed "Fair" and less than 4% had agreed to "Poor" in overall questions of the feedback.

# UG Courses-Student Feedback Form 2020-2021 (Even Semester)

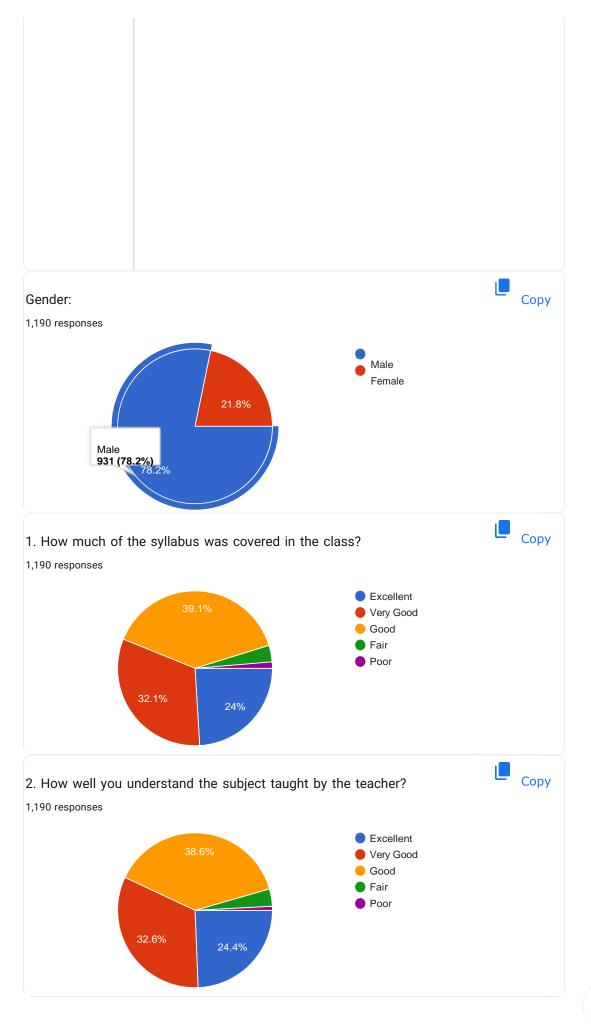
1,190 responses

### Publish analytics

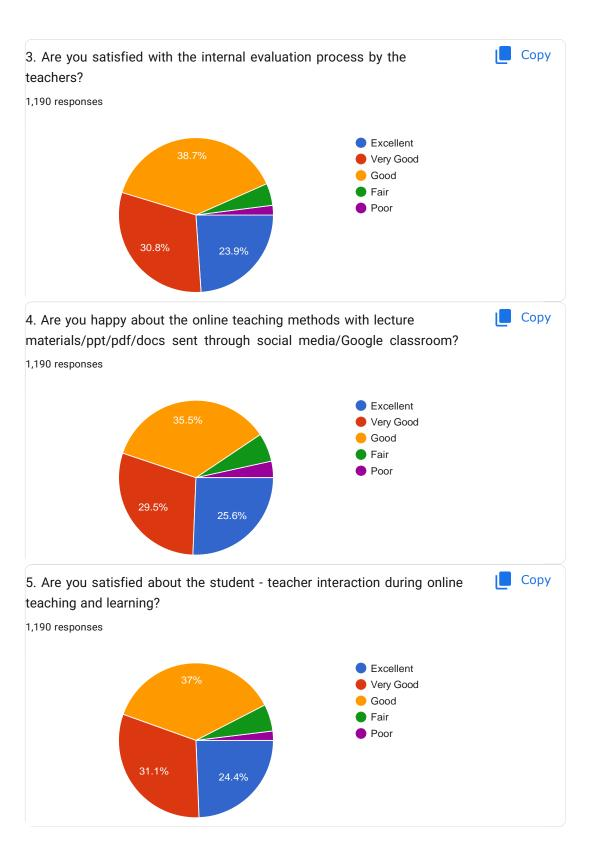




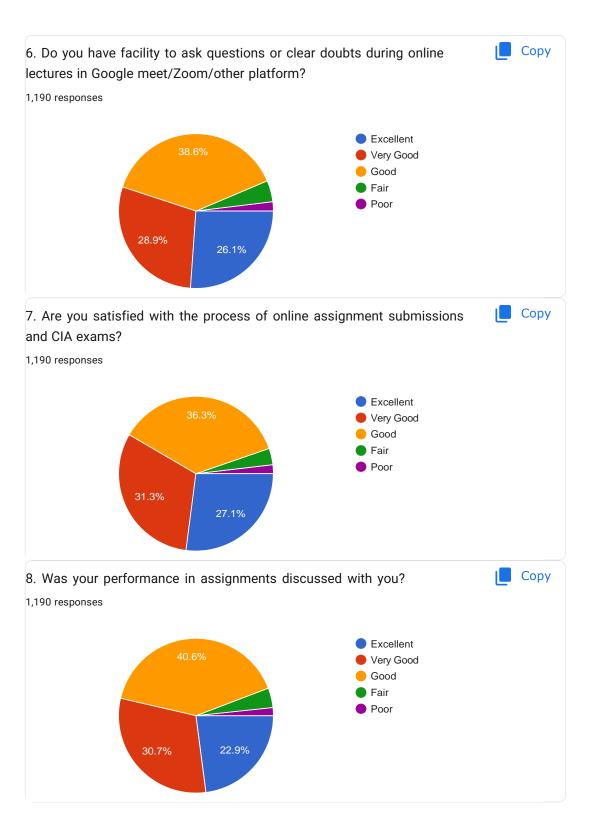




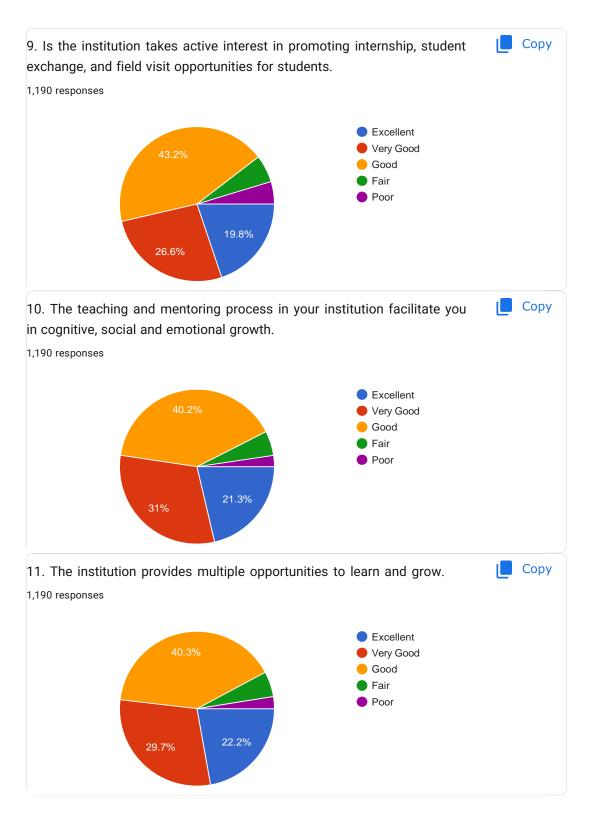


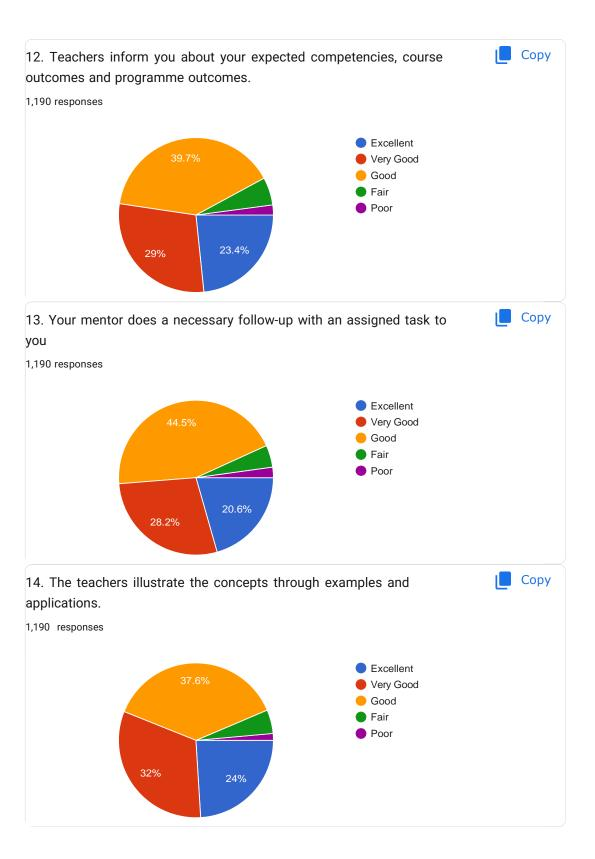




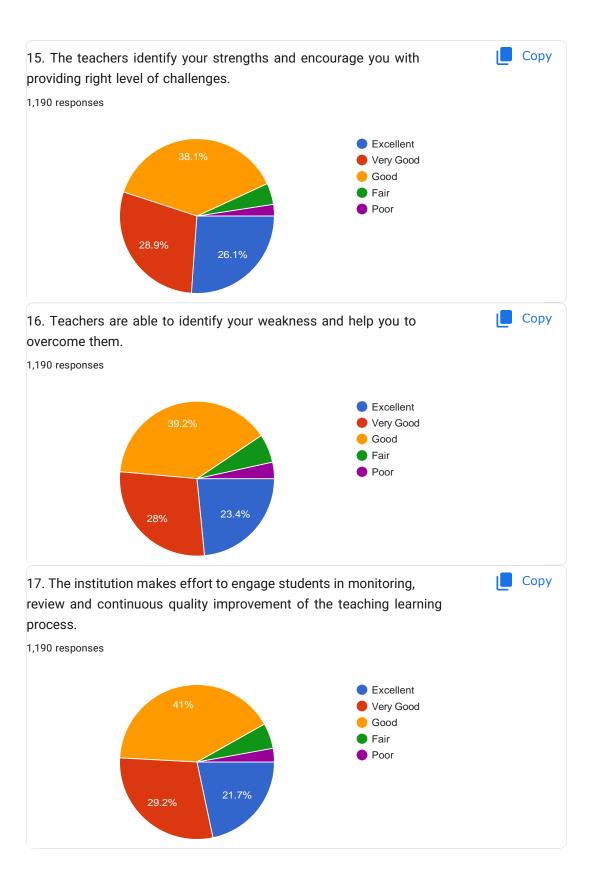




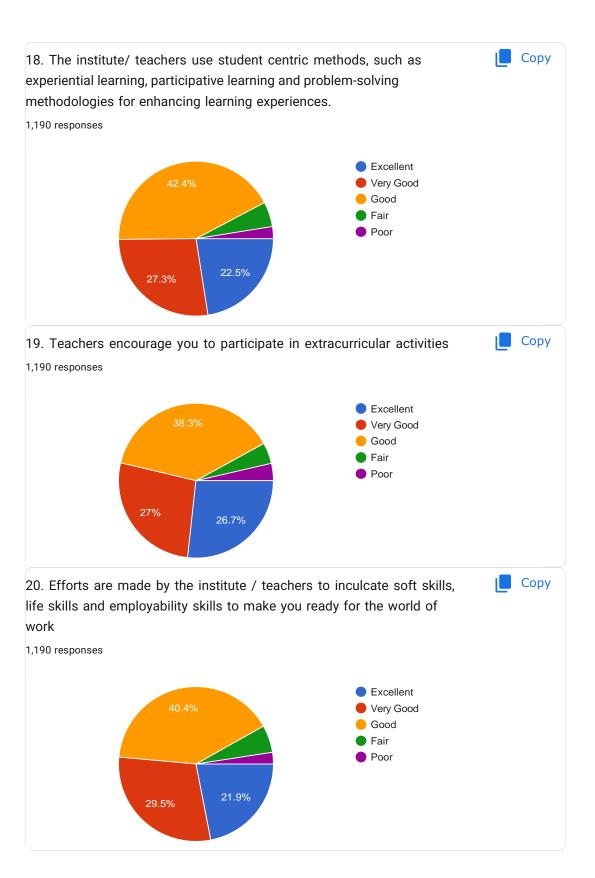




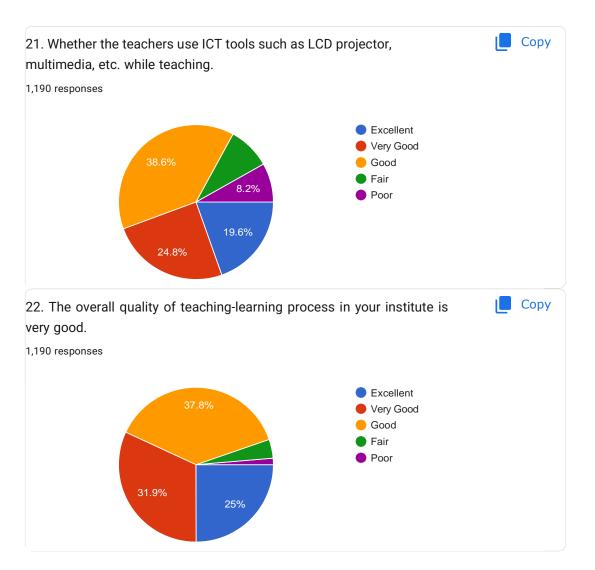












23. Give three observation / suggestions to improve the overall teaching – learning experience in any subject in this semester of your institution.
1,190 responses
Good
Yes
Very good
Nothing
No
Good
Excellent
No suggestions
Tamil
Very good teaching
Vary good
Very good
Super
Excellent Good
teachingThank
you Nothing
Good teaching
Ok
Nil
Very Good
Nothing to say
Online class is not satisfied
1.Try to reach every student and ask for their doubts. 2.Make teaching a two way interaction



Excellent teaching
Nice
Very good teaching
Nothing else
No comments
Chemistry
No idea
GOOD
Excellent teaching
Nice
Try to reach every student and ask for their doubtsNice
experience
Teaching is very good
Your teaching is alwayz good Activities as also super Ur also performing I understand good learning and writing etc
Every thing is good
Good friends
Use better graphics and visual media to engage students well. Better graphics and colors arouse the interest and desire to learn among students
Over all teaching good
Teach with more smart technology
Very good <del></del> <i>✓</i>
very good
English
Mm

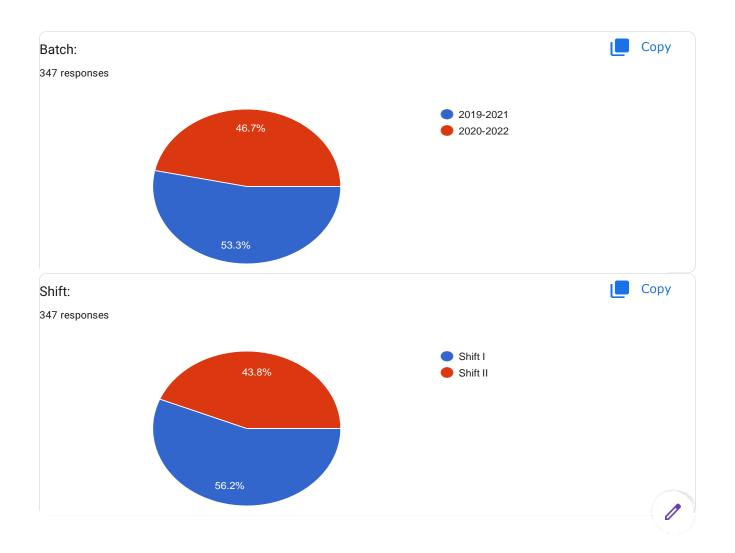


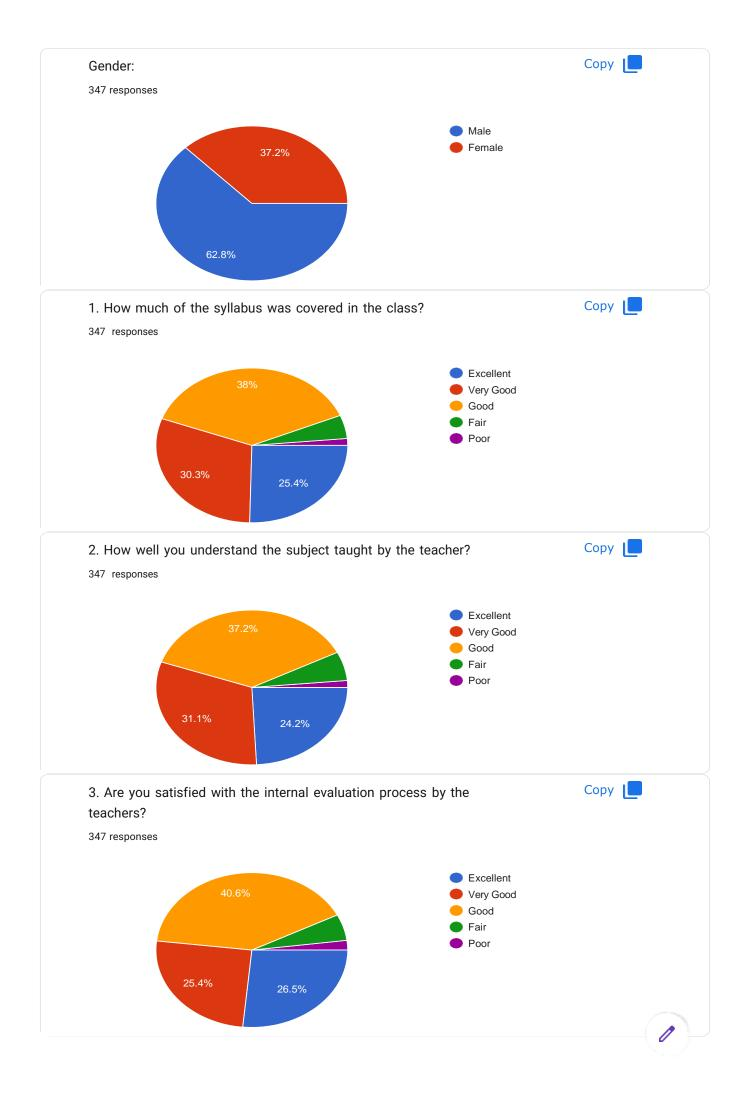
#### STUDENTS FEEDBACK 2020-21 FOR PG

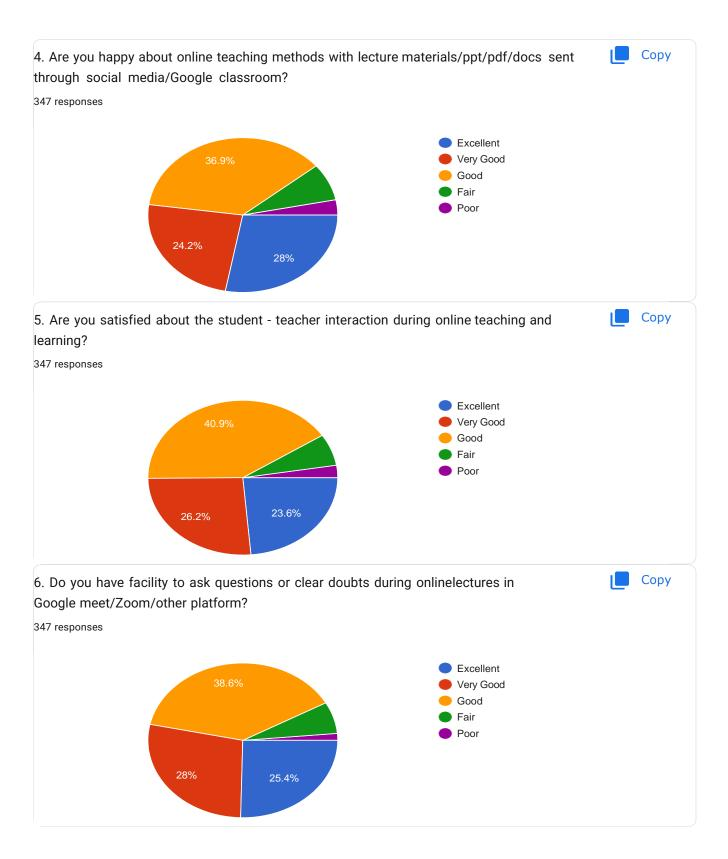
The Student feedback for 2020-21 (Post-graduate) was collected from 346 students of Voorhees College, Vellore. Among the total respondents 62.8% constitutes male and 37.2% constitutes female. Around 68% of the total respondents agreed "Very Good" &"Good" and 25 % agreed for "Excellent" for the Syllabus covered in the class. More than 68% & 76% of the students had said "Very Good" &"Good" and around 24.2% & 26.5% had said "Excellent" for the understanding the subject and satisfaction of internal evaluation. Regarding to the study materials sent through Google/social media platform, nearly 60 % expressed "Very Good" &"Good" and 28% expressed "Excellent". Around 66% of the students had said "Very Good" & "Good" and 25% of the students had said "Excellent" towards the student-teacher interaction, clearing doubts and process of assignment submission & examination through online teaching and learning. 71% of respondents had expressed "Very Good" & "Good",23 % said "Excellent" and 9.2% expressed "Fair" for discussion of performance in assignments. Nearly 70%, 69% and 71% of respondent had said "Very Good" & "Good" and 18%,21% & 18% had said "Excellent" for promoting Internship, Field Visit Opportunities, Teaching & mentoring process, Multiple opportunities to grow by the institution. 69% of the respondents agreed "Very Good" &"Good" and 22.4% have agreed "Excellent" for teacher's information about expected competencies, course outcomes and program outcomes. Majority of the students agreed with "Very Good" & "Good" and 20.7 % have agreed with "Excellent" for the assigned task and follow up by the mentor.

Nearly 70.9%, 67% and 70% of the respondents expressed "Very Good" &"Good" and 23%,21.3% & 20.5% of the respondents expressed "Excellent" for the teachers illustration concepts and identification of students strength, encouragement, weakness help to overcome them. Around 69% of the respondents agreed to "Very Good" &"Good" and 20.5% & 19% have agreed to "Excellent" towards the institution efforts in monitoring students, quality improvements and usage of students centric methods. 66% of the respondents said "Very Good" &"Good" and 22.2% said "Excellent" for the encouragement by the teachers, to inculcate soft & life Skills is around 66% of the total respondents agreed "Very Good" &"Good", 22% agreed "Excellent" and 9.5% agreed "Fair". ICT tools used by the teachers, 63.7% of the respondents rated "Very Good" &"Good", 20.2% said "Excellent", 8.9% said "Fair" and 7.2% said "Poor". Overall quality of Teaching-Learning process in institute, 71.5% are "Very Good" &"Good" and 20.5% are "Excellent". Around 7% of the respondents had agreed "Fair" and less than 5% had agreed to "Poor" in overall questions of the feedback.

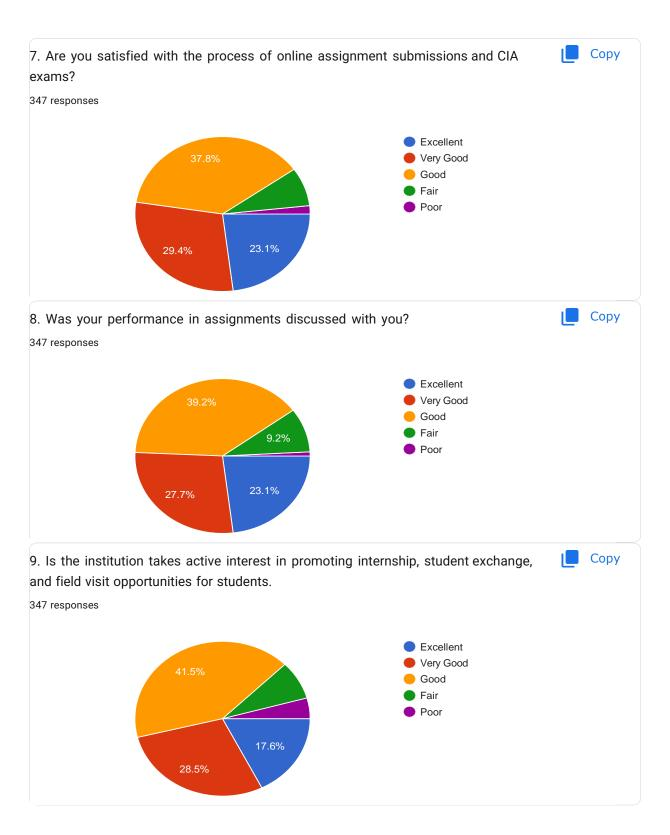
# PG Courses-Student Feedback Form2020-2021 347 responses Publish analytics Degree with Branch: Copy 347 responses M.A. Tamil M.A. English M.A. Economics M.A. History M.A. Defence M.Sc. Maths M.Sc. ChemistryM.Sc. Physics 30% ▲ 1/2 ▼



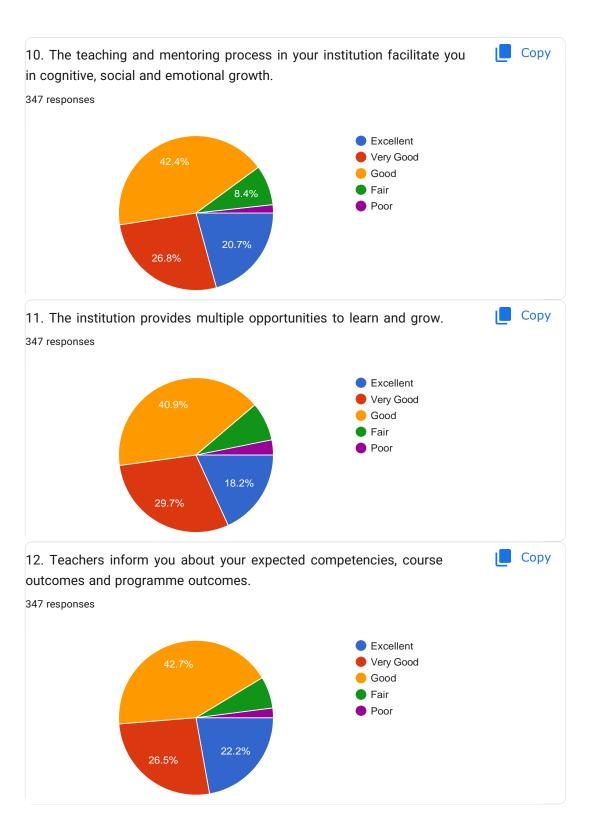




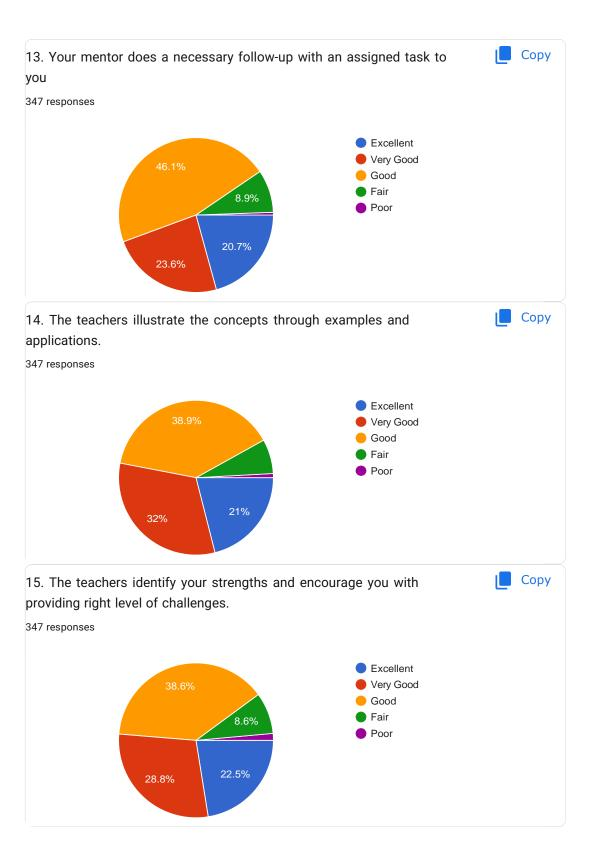




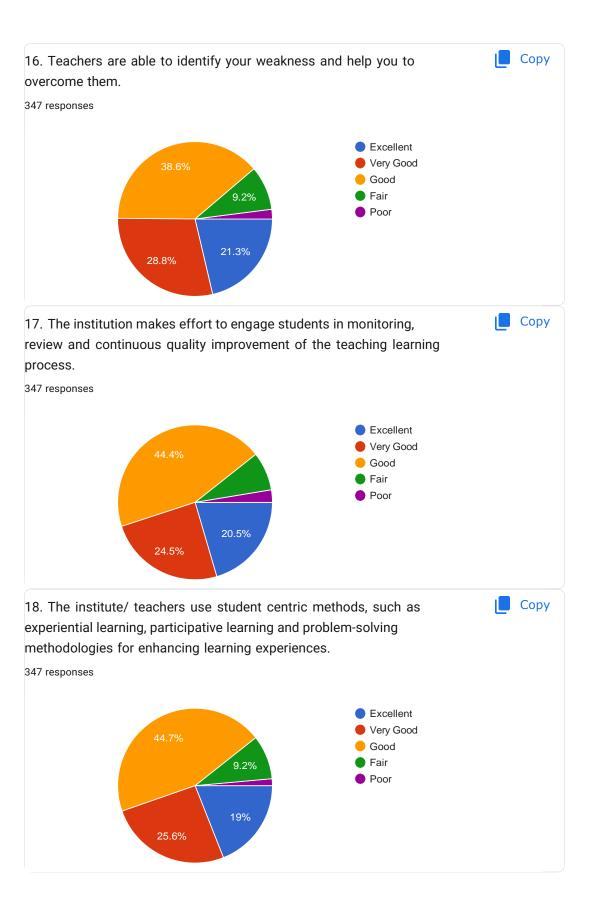




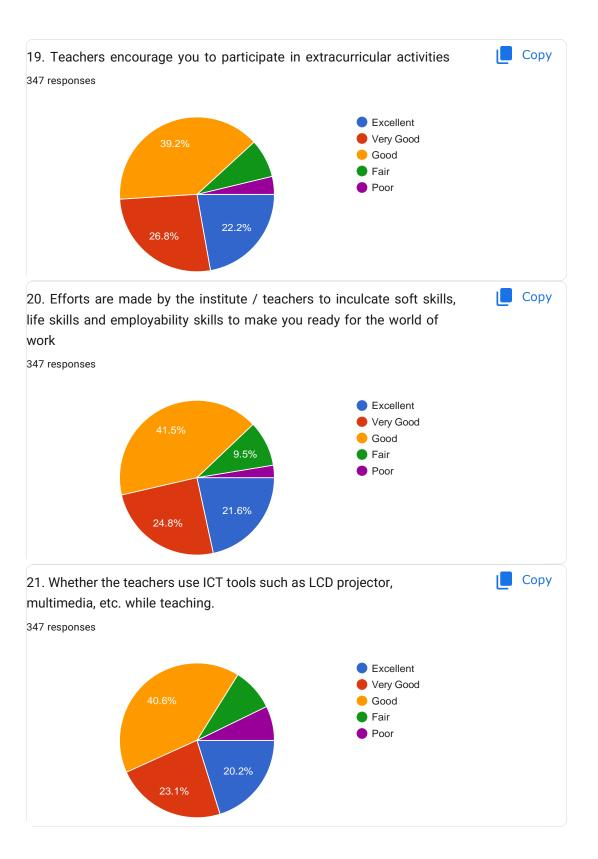


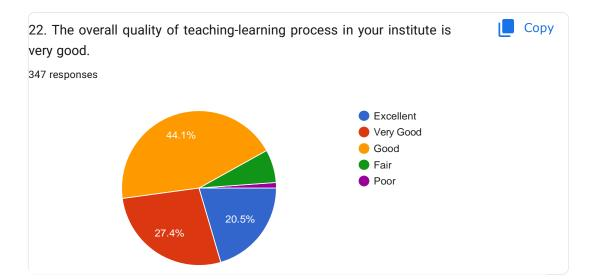












23. Give three observation / suggestions to improve the overall teaching – learning experience in any subject in this semester of your institution.

347 responses

They have teach every subjects usefulness and they they have to give some examples for understanding

Need Improvent

Good teaching, encouraging students and problem solver.

10bserve the students at their understanding level .2.)Make them intrepret many situations regarding subjects .3.)Make a good relationship with students and their problems

Proper notes to the student, 2 teachers should interact with students after the examination 3

Online class didn't understand the proper concept...

Didn't understand that proper constrate tha online classes

1. Improve your online class teaching 2.you have interaction to your student 3. Please avoid online calsses

Good teaching staffs

1st cover the full syllabus in the given subjects, In the practical the lab equipments are not working properly, every year we are given a money for the new lab equipments but they can't. so please change it and buy a new equipment or apparatuses for our lab. Improve and go to the IV outreach for experience of the students and Improve the department library and allow the students to read the book. Sometimes Unfortunately the classes are not taken. Improve the drinking water facilities. Improve the Privacy for the students. If the college is started at a time the gates are closed at a same time unwanted members are not allowed in the college campus unnecessarily and give the instructions and improve the Privacy for the students. Sometimes notices circulars are not received by the students so please improve it.

Upgrade to our teaching skills to next level like projector and monitor. Increase to our lab facilities and apparatus

Everything is ok no need change

Everything is ok . No need to change.

Use the online class wisely and use the pot to explain . Change the online class timing to improve students attention

Continue the same way

No ideas

Sir/mam overall teaching iam satisfide

1.Need improvement in teaching skills 2.make the easily by smart teaching 3.need focis on each student's learning ability



Teaching is always good super teaching and learning very good mam Thanking youThank

Your teaching very super mam am all pass in semester examination very good for urteaching thanking you

1.Need improvement in teaching skills, 2.Make the lessons easily by smart teaching, 3.Need full focis on each student's learning ability

IYAPPAN.V

The impoverment need in a teaching

**ELAKANAM NICE SUBJECT** 

1.Need improvement in teaching skills, 2. Make the lessons easily by smart teaching, 3.Need full focis on each student's learning ability

Pudhu Tamil

1.Need improvement in teaching skills 2.Make the lessons easily by smart teaching 3.Need full focus on each students learning ability.

Super

Need full focis on each student learning ability

Need improvement inteaching skills. make the less on seasily by smartteaching. Need full for isome ach student learning ability and the state of t

Нарру

English

Need improvement inteaching skills. make the less on seasily by smart teaching. Need full for isome ach students learning ability and the less of the season seasily by smart teaching. Need full for its constant of the less of the season seasily by smart teaching. Need full for its constant of the less o

1. Need improvement in teaching skils 2. Make the lessons easily by smart teaching 3. Need full focis on each students learning ability

This content is neither created nor endorsed by Google\_Report Abuse - Terms of Service - Privacy\_Policy\_.

Google Forms

Principal i/c

Principal Incharge

VELLORE-632001

Coordinator - IQAC

Dr. D. JAIKUMAR,

M.Sc., M.Phil., M.Ed., Ph.D., IQAC Co-ordinator & HOD of Physics, Voorhees College, Vellore - 632 001. Tamimadu.

## TEACHER'S FEEDBACK 2020-21

About 48.8% of the total respondents expressed Agree, 41.9% have expressed Strongly Agree , 7% had said Neutral and 2.3% said Strongly for the indication about the objectives of the syllabus

For the survey about the syllabus provide freedom to adopt new techniques/strategies of teaching and assessment of students, 55.8 % of the total respondents expressed Agree, 37.2 % have expressed Strongly Agree and less than 7 % had said Neutral and Disagree.

Nearly 53.5 % of the total respondents expressed Agree, 32.6 % have expressed Strongly Agree ,11.6 % had said Neutral and 2.4 % expressed Disagree for the feedback about the subject syllabus are interesting for the majority of students.

Around 44.2 % of the total respondents expressed Agree, 32.6 % have expressed Strongly Agree, 20.9 % had said Neutral and less than 5 % had said Disagree for the syllabus designed to bridge the gap between theory and practical.

About the syllabus designed to bridge the gap between academics and industry, nearly 39.5 % of the total respondents expressed Agree, 27.9 % have expressed Strongly Agree, 26.9 % had said Neutral and less than 1 % had said Disagree

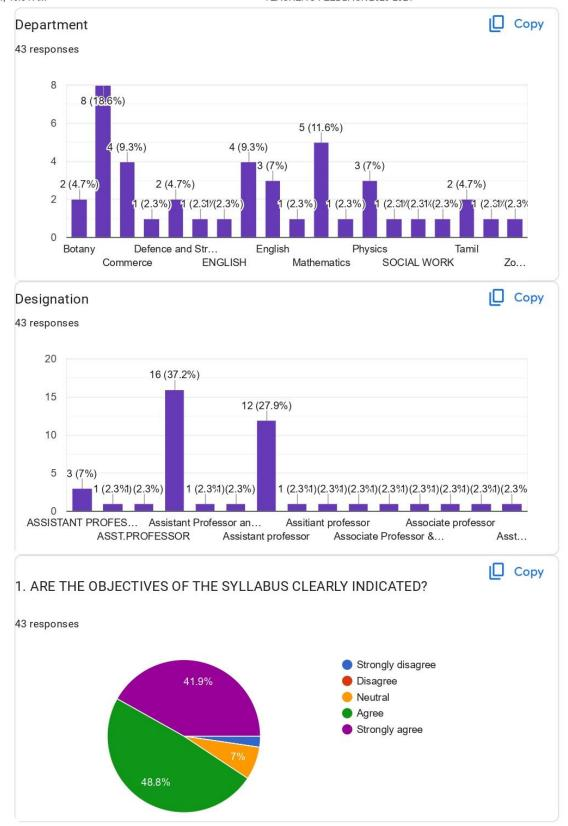
Nearly 44.2 % of the total respondents expressed Agree, 32.6 % have expressed Strongly Agree, 20.9 % had said Neutral and less than 5% had said Disagree for the syllabus designed in a way to improve employability index.

For the size of syllabus in terms of the load on the students, 49.2% of the total respondents have rated "3", 21 % of the total respondents have rated "2", around 25.3 % of the respondents have rated "4" and less than 5 % rated "1".

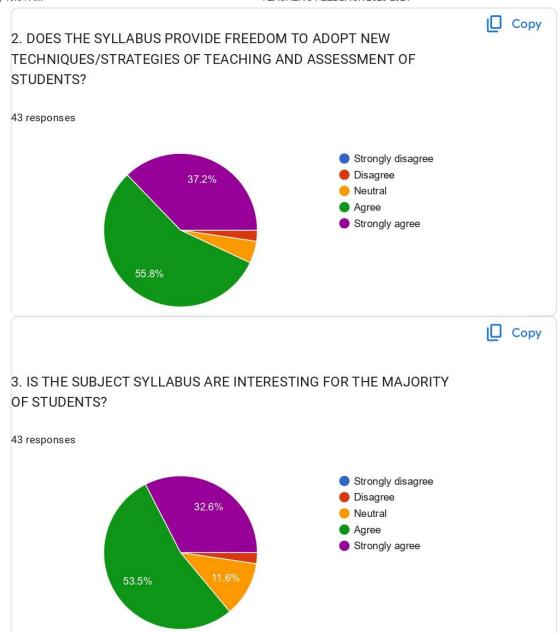
Nearly 39.6 % of the total respondents have rated "3", 26.4 % of the total respondents have rated "2" and around 34 % of the respondents have rated "4" for the evaluation scheme designed for each of the course.

For the feedback about the allocation of the credits and contact hours of the course, 46.5 % of the total respondents have rated "3", 20.8 % of the total respondents have rated "2", around 32.7 % of the respondents have rated "4".

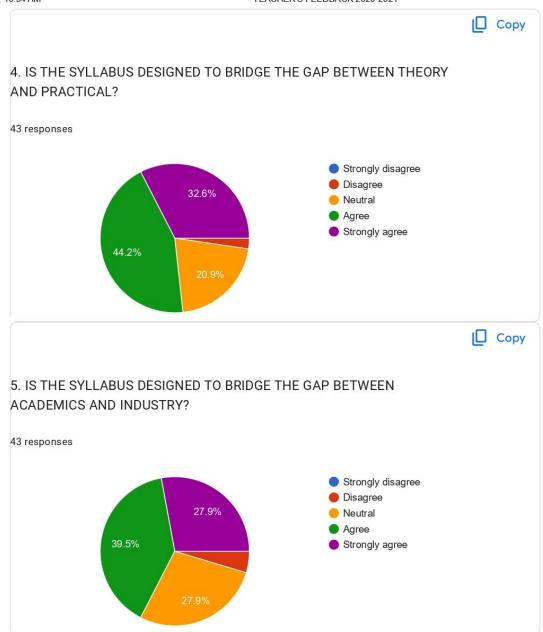
Around 34.9 % of the total respondents have rated "3", 20.9 % of the total respondents have rated "2", around 34.9% of the respondents have rated "4", 2.3% have rated "0" and 7 % rated "1" for the percentage of courses having laboratory components and the domain used for designing the experiments for the laboratory components.



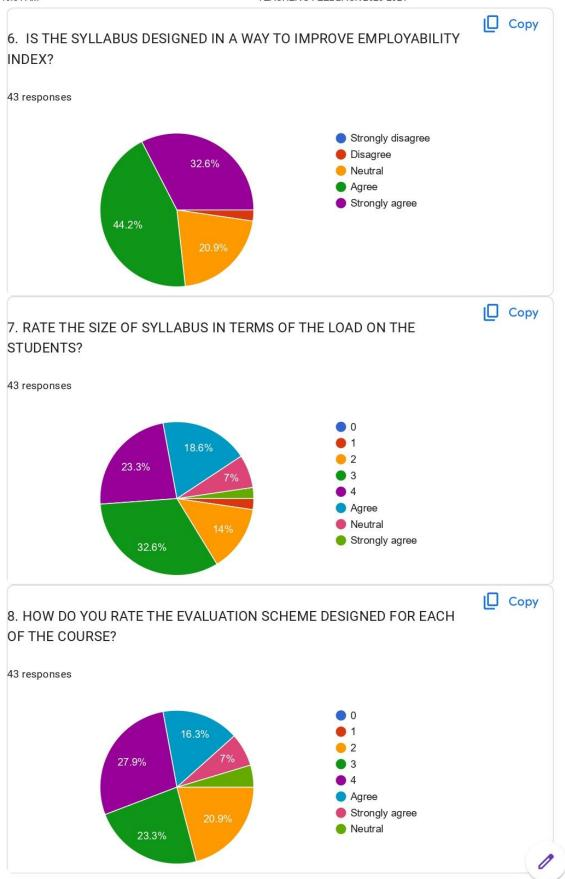


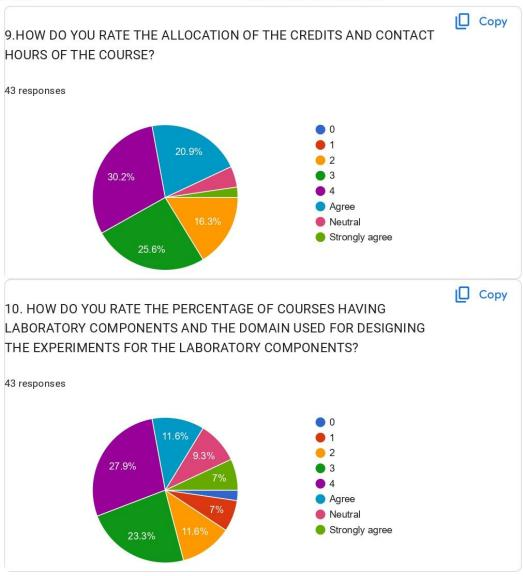












 $This \ content \ is \ neither \ created \ nor \ endorsed \ by \ Google. \ \underline{Report \ Abuse} - \underline{Terms \ of \ Service} - \underline{Privacy \ Policy}$ 

## Google Forms



### **ALUMNI FEEDBACK 2020-2021**

Nearly 75% of the respondents had expressed "Good" and 25% expressed "Excellent" for the feedback about the Admission Procedure/Fee structure/Environment/Infrastructure & Lab facilities/Faculty/Project Guidance

Regarding the Quality of support material/Training & Placement/Library/Canteen Facilities/Hostel Facilities/Overall Rating of the College/Alumni Association/Network of Old Friends, 75% of the respondents had expressed "Good" and 25% expressed "Excellent".

Around 75% of the respondents had expressed "Good" and 25% expressed "Excellent" for the Caliber of students passing out of this College/Professional courses and their suitability to the industry/Learning experience in terms of their/relevance to the real-life application/Significance of the course(s) that you learnt in relation to your current job.

Relating to the feedback about to educate students for graduate and postgraduate programmes and to succeed in their chosen/related fields, 50% of the respondents had expressed "Good", 25% expressed "Excellent" and 10 % had said "Fair"

Regarding To provide students with sound knowledge in their chosen area, 66.7% of the respondents had expressed "Good" and 33.3% expressed "Excellent".

About the feedback to train students with knowledge relating to an array of professional fields undertaken so as to comprehend, analyze, design, and create innovative products and find solutions to improve the quality of life, 58.3% of the respondents had expressed "Good" and 41.7% expressed "Excellent".

About To create professionally superior and ethically strong global manpower and to uphold moral Values. With effective communication skills, teamwork skills, multidisciplinary approach, and an ability to improve the quality of life, 66.7% of the respondents had expressed "Good", 8.3% expressed "Excellent" and 25 % had said "Fair"

Nearly 58.3% of the respondents had expressed "Good", 8.3% expressed "Excellent" and 33.3 % had said "Fair" for the feedback to create an intellectual environment for research and development aware of emerging technologies leading to continual learning needed for a successful professional career, to create a Centre of excellence develop technocrats and business leaders.

About the feel proud to be associated with Voorhees College as an Alumnus, 100% of the respondents had expressed "Excellent".

About the rating of development activities organized by the Department/College for your overall development, 41.7% of the respondents had expressed "3", 41.7% expressed as "4" and 16.7% had said "2".

Regarding willingness to contribute to the development of the college/Department, 58.3% of the respondents had expressed "YES", 33.3% expressed "MAY BE' and 8.4% expressed "NO".

About the grievances properly handled at the Department/college, 58.3% of the respondents had expressed "YES", 16.7% expressed "MAY BE' and 25% expressed "NO".

Around 50% of the respondents had expressed "Good", 16.7% expressed "Excellent" and 33.3 % had said "Average" for the feedback on the Laboratories & Equipment/Library/Seminar/Reading Room/Computer Facilities/Internet & Wi-Fi/Sports and Cultural facilities/Classrooms.

Relating to the sufficient know-how (both in theory and practice) at VCV, 50% of the respondents had expressed "YES", 33.3% expressed "MAY BE' and 16.7% expressed "NO".

About the feedback of the education imparted at VCV useful and relevant in your present job, 58.3% of the respondents had expressed "YES", 25% expressed "MAY BE' and 16.7% expressed "NO".

For the feedback on Teaching & Non-Teaching Staff cooperative, 75% of the respondents had expressed "YES" and 25% expressed "NO".

Relating to the Industry Oriented Projects (if applicable)/Seminars & Workshop/Guest Lectures/Special Training Classes for bridging Industry/Academic gap, 33.3% of the respondents had expressed "Good", 25% expressed "Excellent", 8.3% expressed "Poor" and 33.3% had said "Fair"

Around 50% of the respondents had expressed "YES" and 50% expressed "NO" for the feedback on the ample campus opportunity in Training & Placement (T & P) Cell,

Regarding the Placement Cell providing sufficient off campus placement opportunities, 66.7% of the respondents had expressed "YES" and 33.3% expressed "NO".

About the Career counselling and guidance for higher studies from Placement Cell, 66.7% of the respondents had expressed "YES" and 33.3% expressed "NO".

For the feedback about the invitation to deliver a Guest Lecture/a Special Talk/a Motivational Session for your juniors, 50% of the respondents had expressed "YES" and 50% expressed "NO".

About joining the Department/College Alumni Association, 83.3% of the respondents had expressed "YES" and 16.7% expressed "NO".

Around 58.3% of the respondents had expressed "YES" and 41.7% expressed "NO" relating to the participation in any Alumni meet as of now organized by your parent department,

About receiving communications from the College/parent department through Mails/Calls/SMS etc., 91.7% of the respondents had expressed "YES" and 8.3% expressed "NO".

About the Relevance of VCV curriculum in your Job/Need any change in curriculum and syllabi, 66.7% of the respondents had expressed "YES" and 33.3% expressed "NO".

Exactly 100% of the respondents had expressed "YES" for the feedback on the Improvements in teaching and learning Process,

About the vision for the College/ contribution to the College, 75% of the respondents had expressed "YES" and 25% expressed "NO".

