

1/A, Officer's Line, Vellore - 632 001. India

Phone: 0416 - 2220317 Fax No.: 0416-2220318 E-mail: voorheest898@gmail.com web:www.voorheescollege.edu.in

UG STUDENTS FEEDBACK 2022-23

The total male respondents in the Feedback 2022-23 were 80.5% and the female respondents were 19.5%.

Around 63.1 and 61.5 of the respondents said Excellent, 21.7 % and 22.1 % expressed good, less than 15% have said Fair and Poor for the survey about the syllabus covered and understanding the subject in the class.

Nearly 61.8% and 59.4% of the respondents said Excellent, 24 % and 23 % expressed good, 9.2% and 10.2% have said Fair and less than 5% said Poor for the satisfaction with the CIA-internal evaluation process by the teachers and about the teaching methods with lecture materials/ppt /pdf/docs delivered in the classroom.

For the survey about student - teacher interaction during teaching & learning and facility to ask questions or clear doubts during lecture hours constitutes nearly 60 % and 61.1% of the respondents said Excellent, 24.8 % and 24.2 % expressed good, less than 15% have said Fair and Poor

About the process of assignment submissions, CIA exams and discussion about the performance in assignment, around 61.7% and 60.1% of the respondents responded Excellent, 25.4% and 23.8% expressed good, less than 9.1% and 10.2% have said Fair and less than 5% said Poor.

Nearly 57% and 60.5% of the respondents said Excellent, 21.9 % and 22 % expressed good, around 12% have said Fair and less than 10.5% and less than 5 % said Poor for the survey about institution takes active interest in promoting internship, student exchange, field visit opportunities for students and the teaching and mentoring process to facilitate the cognitive, social and emotional growth.

For the survey about multiple opportunities to learn and grow provided by the institution and information by the about your expected competencies, course outcomes and programme outcomes, it constitutes 59 % and 59.5% of the respondents said Excellent, 21.7 % and 23 % expressed good, 11.1% and 12% have said Fair and 8.2% and less than 5% expressed Poor.

Around 61.6% and 60% of the respondents said Excellent, 20.8 % and 23.3 % expressed good, around 12% have said Fair and less than 10% said Poor for the survey about necessary follow-up with an assigned task and illustration by the teachers through examples and applications.

Nearly 57.9% and 56.3% of the respondents said Excellent, 23.9 % and 22.8 % expressed good, around 11.9% and 12.8% have said Fair and less than 10% said Poor for the survey about teachers' identification about the strengths and encouragement by providing right level of challenges and teacher's part to identification of the weakness and to overcome them.



1/A, Officer's Line, Vellore - 632 001, India

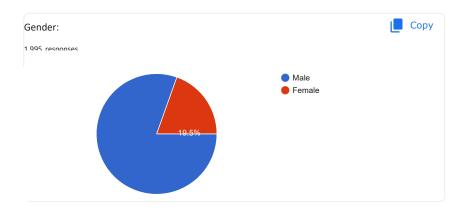
Phone: 0416 - 2220317 Fax No.: 0416-2220318 E-mail: voorheest898@gmail.com web:www.voorheescollege.edu.in

Nearly 59.9% and 61.7% of the respondents said Excellent, 21.4 % and 20.7 % expressed good, less than 15 % have said Fair and 7.9% and 7.5% said Poor for the survey about the institution makes effort to engage students in monitoring, review and continuous quality improvement of the teaching learning process and student centric methods, such as experiential learning, participative learning and problem-solving methodologies for enhancing learning experiences used by the teachers

For the survey about teachers' encouragement towards extracurricular activities and Efforts made by the institute / teachers to inculcate soft skills, life skills and employability skills to make you ready for the world of work constitutes 59.3% of the respondents said Excellent, 25.3% and 22.1 % expressed good, less than 10 % have said Fair and less than 10% expressed Poor.

Around 54.6% and 59.9% of the respondents said Excellent, 19.2 % and 22.2 % expressed good, less than 15% have said Fair and less than 14.5% and less than 10% said Poor for the survey about teachers' usage of ICT tools such as LCD projector, Multimedia and overall quality of teaching-learning process in the institution.

Principal -in- Charge, VOORHEES COLLEGE, VELLORE - 632 001.





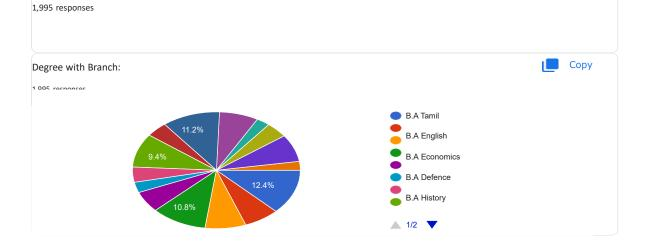
1/A, Officer's Line, Vellore - 632 001. India

Phone: 0416 - 2220317 Fax No.: 0416-2220318 E-mail: voorhees1898@gmail.com web:www.voorheescollege.edu.in

UG Courses-Student Feedback Form

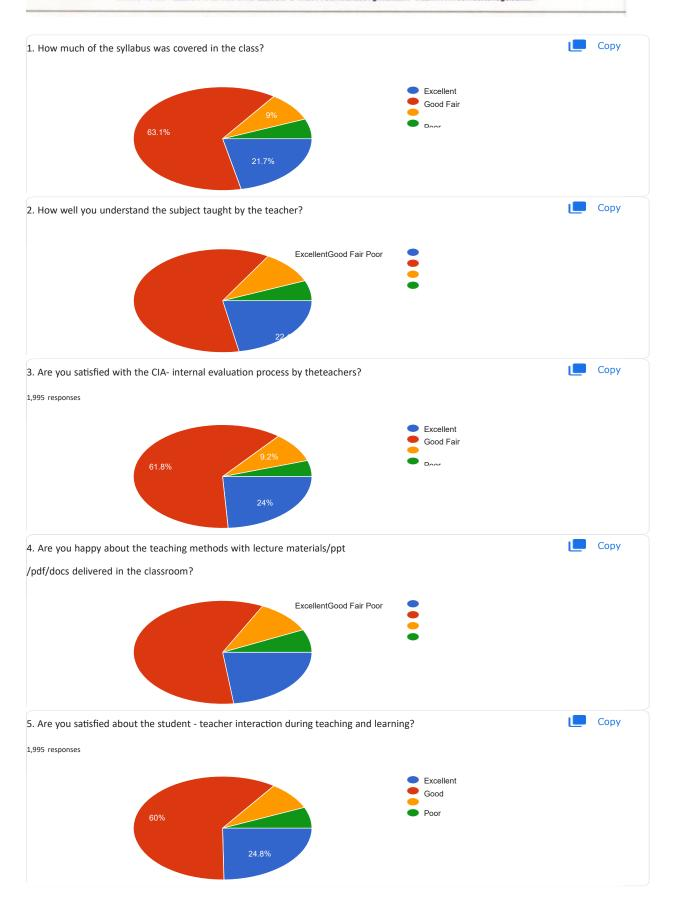
2022-2023 Student Surveyon Teaching - Learning and Evaluation

Process



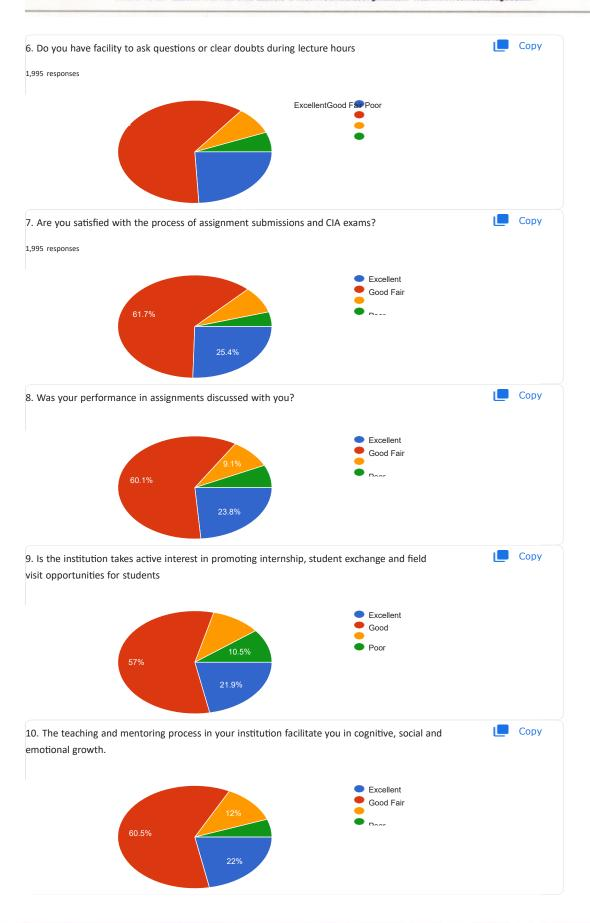


1/A, Officer's Line, Vellore - 632 001. India



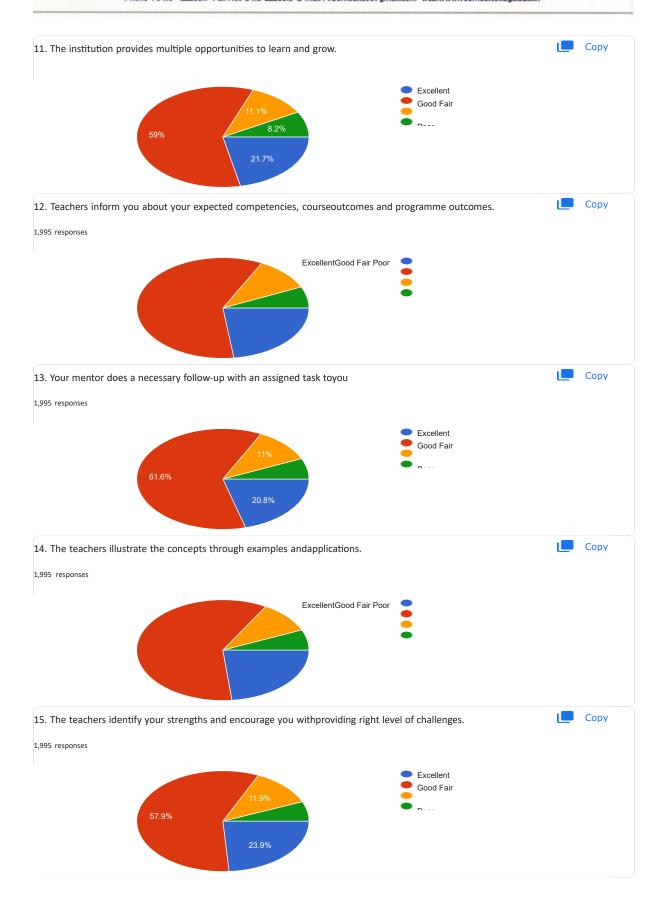


1/A. Officer's Line, Vellore - 632 001, India



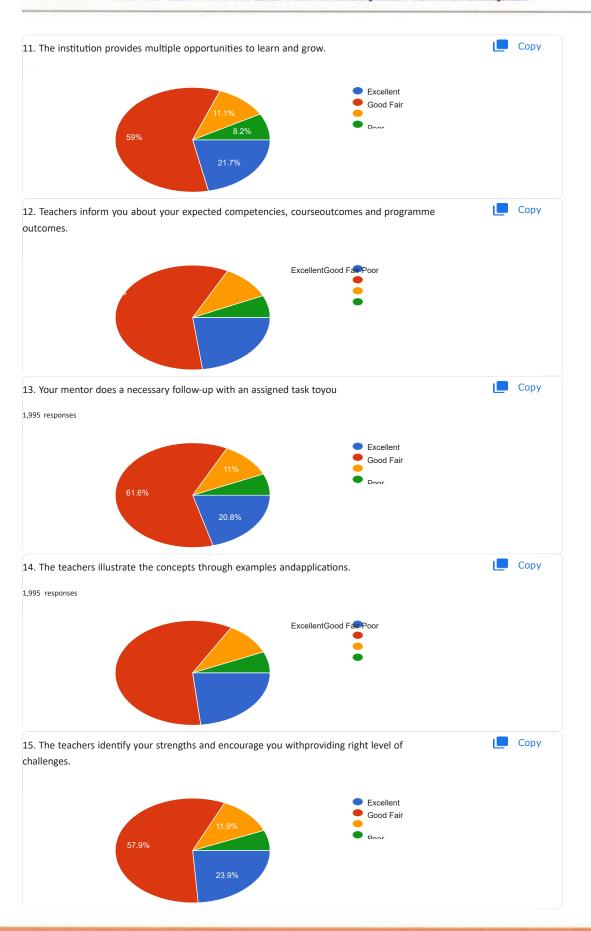


1/A. Officer's Line, Vellore - 632 001, India



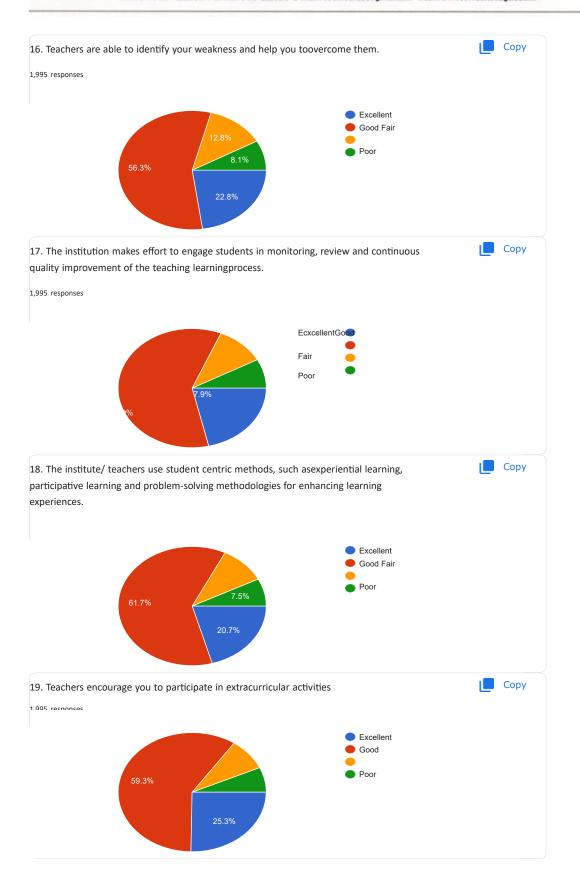


1/A, Officer's Line, Vellore - 632 001, India





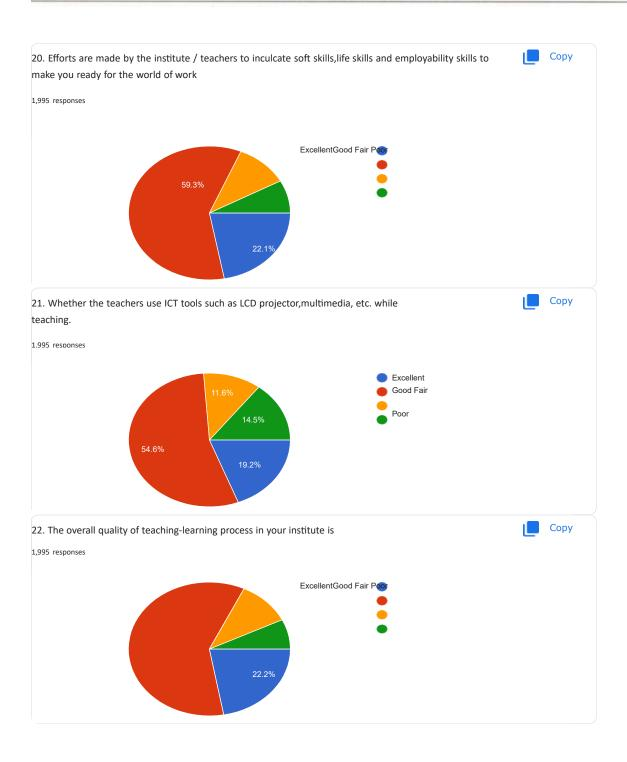
1/A. Officer's Line, Vellore - 632 001, India





1/A, Officer's Line, Vellore - 632 001. India

Phone: 0416 - 2220317 Fax No.: 0416-2220318 E-mail: voorhees1898@gmail.com web:www.voorheescollege.edu.in



Principal -in- Charge, VOORHEES COLLEGE, VELLORE - 632 001.



1/A, Officer's Line, Vellore - 632 001, India

Phone: 0416 - 2220317 Fax No.: 0416-2220318 E-mail: voorhees1898@gmail.com web:www.voorheescollege.edu.in

PG STUDENTS FEEDBACK 2022-23

The total male respondents in the Feedback 2022-23 were 66.5% and the female respondents were 33.5%.

Around 61.5% and 63.7% of the respondents said Excellent, 20.7 % and 21.8 % expressed good, less than 15% have said Fair and less than 5 % said Poor for the survey about the syllabus covered and understanding the subject in the class.

Nearly 61.5% and 55.9% of the respondents said Excellent, 25.1 % and 21.2 % expressed good, 9.5% and 16.2% have said Fair and less than 5% said Poor for the satisfaction with the CIA-internal evaluation process by the teachers and about the teaching methods with lecture materials/ppt /pdf/docs delivered in the classroom.

For the survey about student - teacher interaction during teaching & learning and facility to ask questions or clear doubts during lecture hours constitutes nearly 63.7 % and 64.8% of the respondents said Excellent, 24% expressed good, less than 10% have said Fair and less than 5% Poor.

About the process of assignment submissions, CIA exams and discussion about the performance in assignment, around 57.5% and 62% of the respondents said Excellent, 26.3 % and 21.8 % expressed good, 11.7% and 11.2% have said Fair and less than 5% said Poor.

Nearly 58.7% and 60.3% of the respondents responded as Excellent, 24 % and 22.9 % expressed good, around 12.3% have said Fair and less than 10% said Poor for the survey about institution takes active interest in promoting internship, student exchange, field visit opportunities for students, The teaching and mentoring process the institution to facilitate the cognitive, social and emotional growth.

For the survey about multiple opportunities to learn and grow provided by the institution and information by the about your expected competencies, course outcomes and programme outcomes it constitutes 55.3 % and 60.3% of the respondents said Excellent, 24 % and 23.5 % expressed good, less than 13% have said Fair and 8.4% and less than 5% expressed Poor.

Around 63.1% and 64.2% of the respondents said Excellent, 22.3 % expressed good, around 12% have said Fair and less than 5% said Poor for the survey about necessary follow-up with an assigned task and illustration by the teachers through examples and applications.

Nearly 62% and 59.8% of the respondents said Excellent, 24 % and 22.9 % expressed good, around 9.5% and 11.2% have said Fair and less than 10% said Poor for the survey about teachers' identification about the strengths and encouragement by providing right level of challenges and teacher's part to identification of the weakness and to overcome them.



1/A, Officer's Line, Vellore - 632 001. India

Phone: 0416 - 2220317 Fax No.: 0416-2220318 E-mail: voorhees1898@gmail.com web:www.voorheescollege.edu.in

Nearly 64.2% and 63.1% of the respondents said Excellent, 20.7 % and 20.1 % expressed good, 9.5% and 11.7% have said Fair and less than 5% said Poor for the survey about the institution makes effort to engage students in monitoring, review and continuous quality improvement of the teaching learning process and student centric methods, such as experiential learning, participative learning and problem-solving methodologies for enhancing learning experiences used by the teachers

For the survey about teachers' encouragement towards extracurricular activities and Efforts made by the institute / teachers to inculcate soft skills, life skills and employability skills to make you ready for the world of work constitutes 61.5% and 67% of the respondents said Excellent, 21.2% and 15.6 % expressed good, around 13% have said Fair and less than 5% expressed Poor.

Around 53.6% and 65.4% of the respondents said Excellent, 20.1 % and 15.6 % expressed good, 17.9% and less than 15% have said Fair and 12.8% and less than 5% said Poor for the survey about teachers' usage of ICT tools such as LCD projector, Multimedia and overall quality of teaching-learning process in the institution.

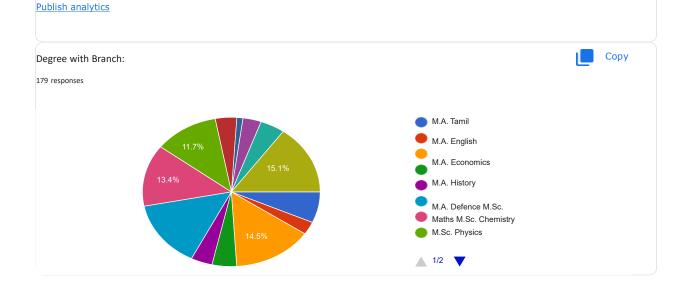
Principal -in- Charge, VOORHEES COLLEGE, VELLORE - 632 001.

PG Courses-Student Feedback Form

2022-2023 Student Surveyon Teaching - Learning and Evaluation

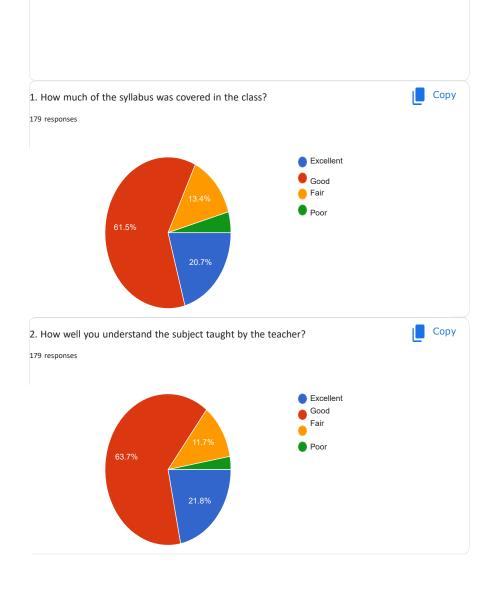
Process

179 responses



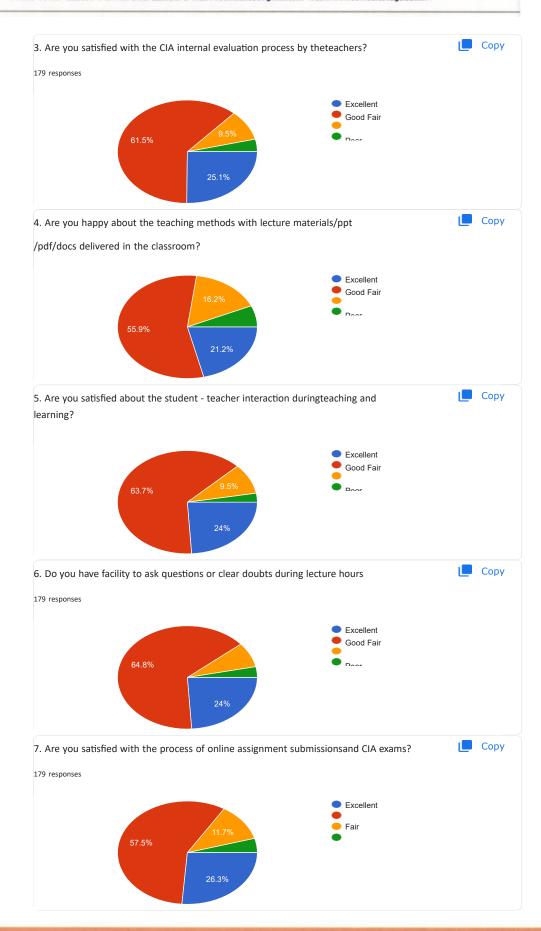


1/A, Officer's Line, Vellore - 632 001. India



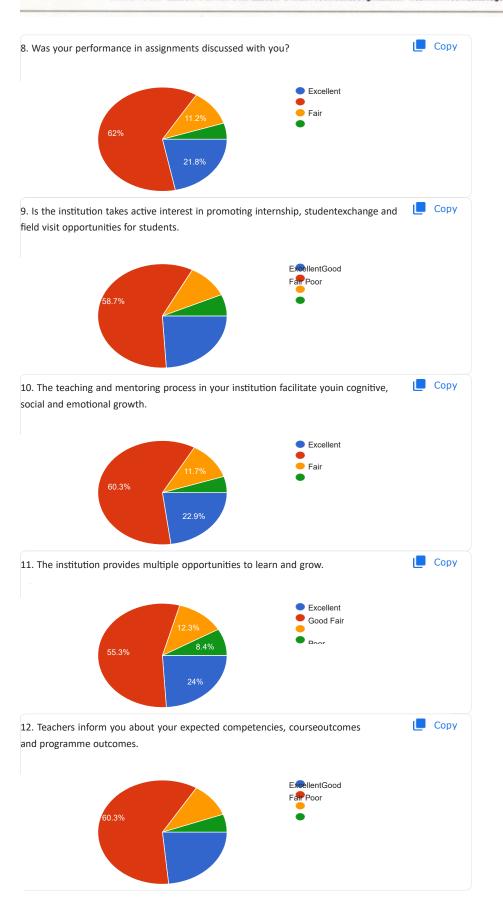


1/A, Officer's Line, Vellore - 632 001, India



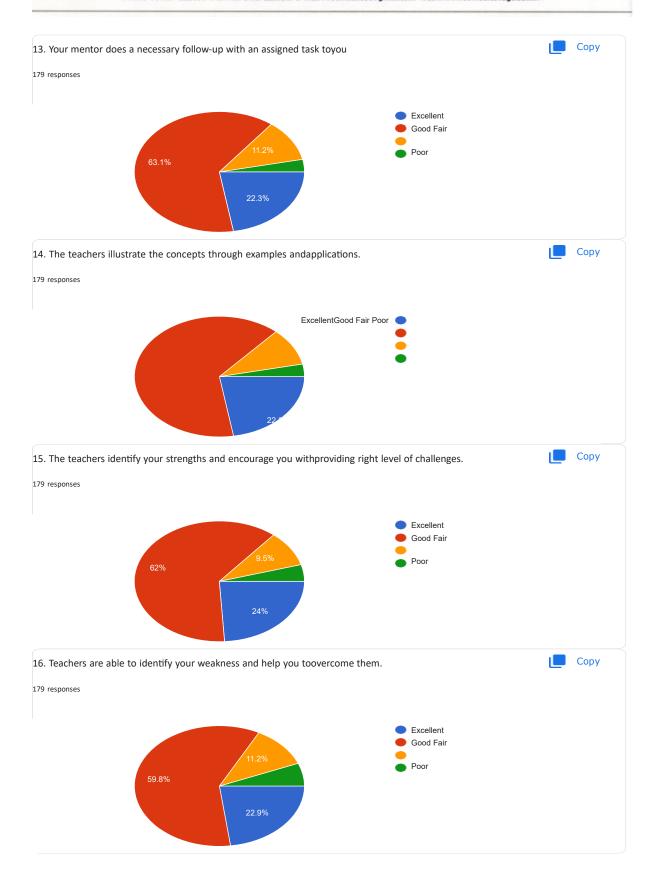


1/A, Officer's Line, Vellore - 632 001. India



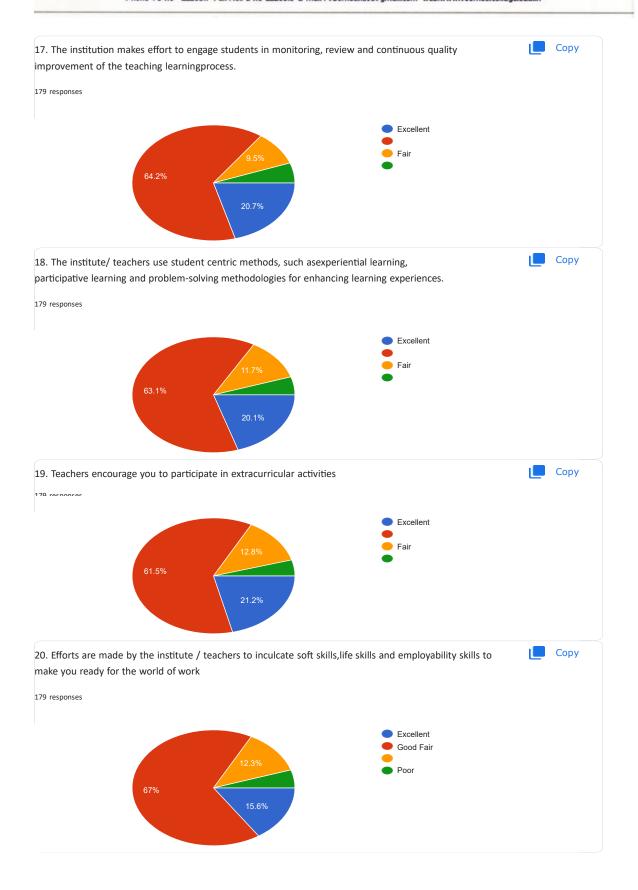


1/A. Officer's Line, Vellore - 632 001, India





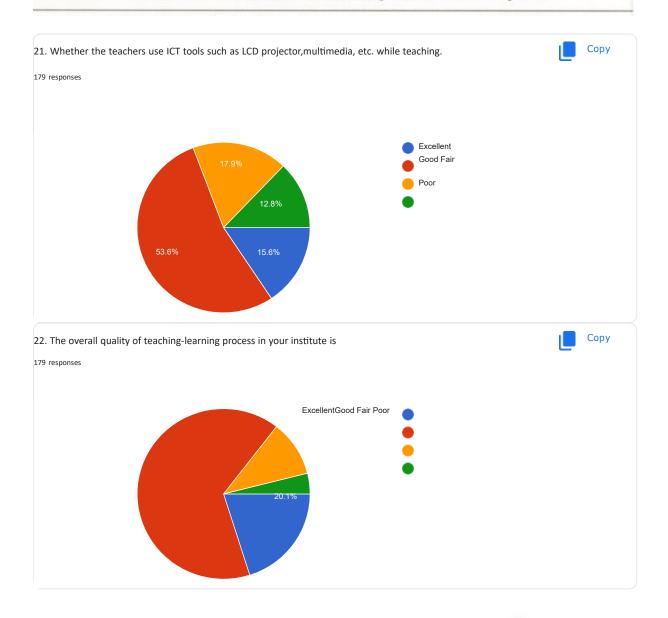
1/A, Officer's Line, Vellore - 632 001. India





1/A, Officer's Line, Vellore - 632 001, India

Phone: 0416 - 2220317 Fax No.: 0416-2220318 E-mail: voorhees1898@gmail.com web:www.voorheescollege.edu.in



Principal -in- Charge, VOORHEES COLLEGE, VELLORE - 632 001.

TEACHER'S FEEDBACK 2022-23

About 47.6 % of the total respondents expressed Agree, 38.1 % have expressed Strongly Agree, 11.9 % had said Neutral and 2.4% said Strongly disagree for the indication about the objectives of the syllabus

For the survey about the syllabus provide freedom to adopt new techniques/strategies of teaching and assessment of students, 61.9 % of the total respondents expressed Agree, 31 % have expressed Strongly Agree and less than 7.1 % had said Neutral and Disagree.

Nearly 54.8 % of the total respondents expressed Agree, 33.3 % have expressed Strongly Agree ,9.5 % had said Neutral and 2.4 % expressed Disagree for the feedback about the subject syllabus are interesting for the majority of students.

Around 47.6 % of the total respondents expressed Agree, 28.6 % have expressed Strongly Agree, 19% had said Neutral and 4.8 % had said Disagree for the syllabus designed to bridge the gap between theory and practical.

About the syllabus designed to bridge the gap between academics and industry, nearly 42.9 % of the total respondents expressed Agree, 23.8 % have expressed Strongly Agree, 26.2 % had said Neutral and 7.1% had said Disagree

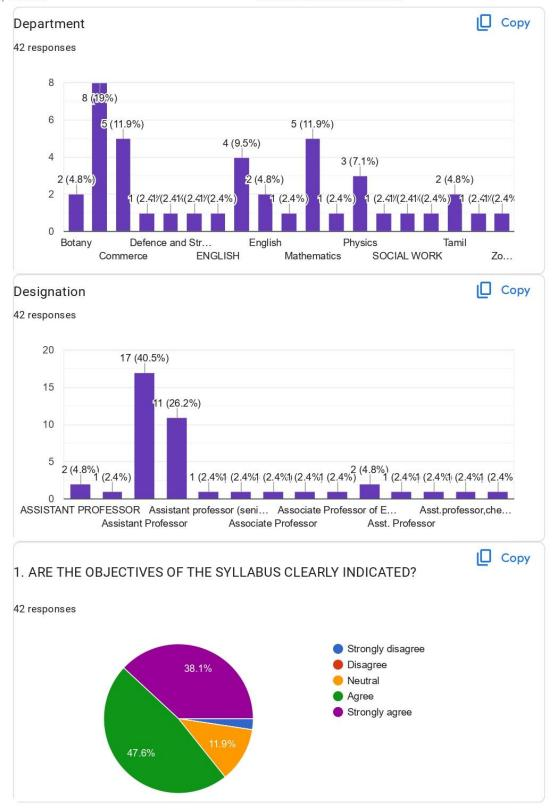
Nearly 47.6 % of the total respondents expressed Agree, 26.2 % have expressed Strongly Agree and 26.2 % had said Neutral for the syllabus designed in a way to improve employability index.

For the size of syllabus in terms of the load on the students, 50% of the total respondents have rated "3", 26.7 % of the total respondents have rated "2", around 22.7 % of the respondents have rated "4" and less than 5 % rated "1".

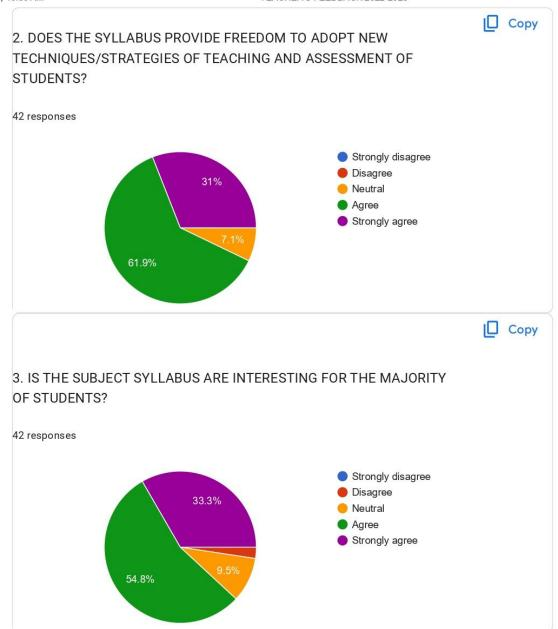
Nearly 37 % of the total respondents have rated "3", 23.4 % of the total respondents have rated "2", around 36.1 % of the respondents have rated "4" and 3.1 % have rated "1" for the evaluation scheme designed for each of the course.

For the feedback about the allocation of the credits and contact hours of the course, 45.2 % of the total respondents have rated "3", 28.5 % of the total respondents have rated "2" and around 26.3 % of the respondents have rated "4

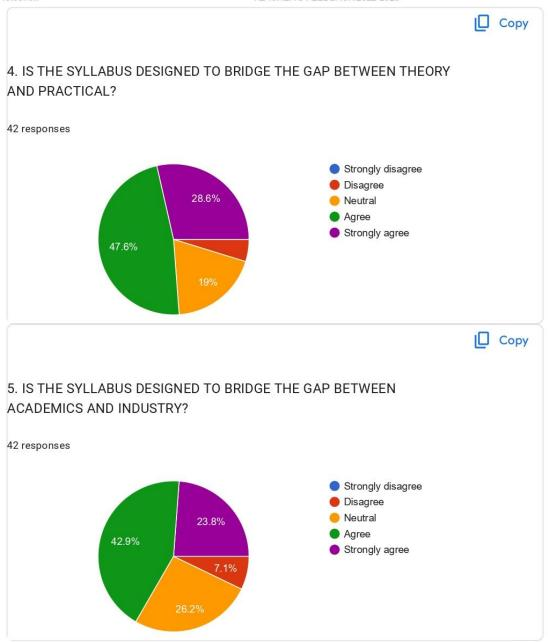
Around 40.5 % of the total respondents have rated "3", 28.6 % of the total respondents have rated "2", 21.4% of the respondents have rated "4", Less than 10 % rated for "0" and "1" for the percentage of courses having laboratory components and the domain used for designing the experiments for the laboratory components.



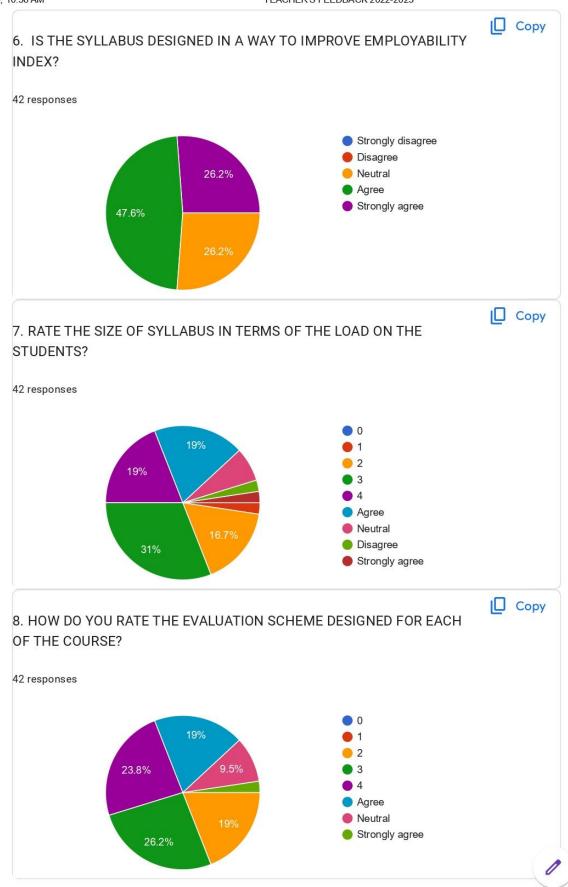


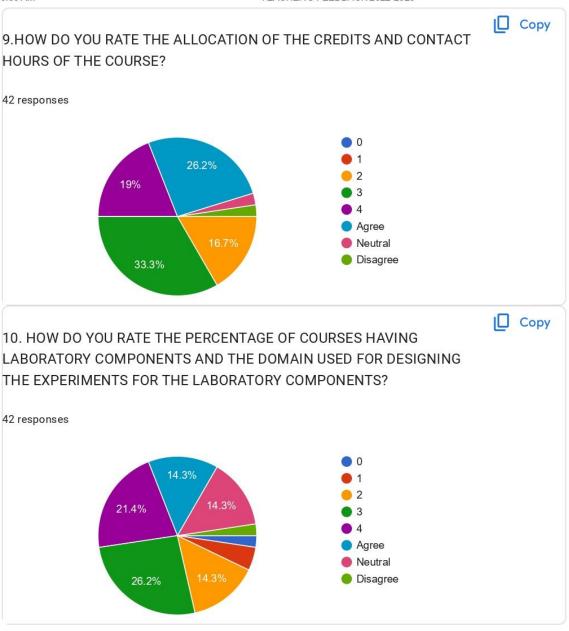












This content is neither created nor endorsed by Google. Report Abuse - Terms of Service - Privacy Policy

Google Forms



ALUMNI FEEDBACK 2022-2023

Nearly 66.7% of the respondents had expressed "Good", 15.2% expressed "Excellent", 15.2% expressed "Fair" and 2.9% expressed "Poor" for the feedback about the Admission Procedure/Fee structure/Environment/Infrastructure & Lab facilities/Faculty/Project Guidance

Regarding the Quality of support material/Training & Placement/Library/Canteen Facilities/Hostel Facilities/Overall Rating of the College/Alumni Association/Network of Old Friends, 69.7% of the respondents had expressed "Good", 8% expressed "Excellent", 21.2% expressed "Fair" and 1.8% expressed "Poor".

Around 72.7% of the respondents had expressed "Good", 15.2% expressed "Excellent", 9.1% expressed "Fair" and 3% expressed "Poor" for the Caliber of students passing out of this College/Professional courses and their suitability to the industry/Learning experience in terms of their/relevance to the real-life application/Significance of the course(s) that you learnt in relation to your current job.

Relating to the feedback about to educate students for graduate and postgraduate programmes and to succeed in their chosen/related fields, 69.7% of the respondents had expressed "Good", 15.2% expressed "Excellent", 12.1% expressed "Fair" and 3% expressed "Poor"

Regarding To provide students with sound knowledge in their chosen area, 72.7% of the respondents had expressed "Good", 15.2% expressed "Excellent", 6.1% expressed "Fair" and 6% expressed "Poor"

About the feedback to train students with knowledge relating to an array of professional fields undertaken so as to comprehend, analyze, design, and create innovative products and find solutions to improve the quality of life, 72.7% of the respondents had expressed "Good", 9.1% expressed "Excellent", 15.2% expressed "Fair" and 3% expressed "Poor"

About To create professionally superior and ethically strong global manpower and to uphold moral Values. With effective communication skills, teamwork skills, multidisciplinary approach, and an ability to improve the quality of life, 72.7 % of the respondents had expressed "Good", 9.1% expressed "Excellent", 12.1% expressed "Fair" and 6.1% expressed "Poor"

Nearly 78.8% of the respondents had expressed "Good", 9.1% expressed "Excellent", 9.1 % had said "Fair" and 3% expressed "Excellent" for the feedback to create an intellectual environment for research and development aware of emerging technologies leading to continual learning needed for a successful professional career, to create a Centre of excellence develop technocrats and business leaders.

About the feel proud to be associated with Voorhees College as an Alumnus, 91.9% of the respondents had expressed "Yes" and 8.1% had expressed "No".

About the rating of development activities organized by the Department/College for your overall development, 33.3% of the respondents had expressed "3", 18.2 % expressed as "5", 21.2 % expressed as "4", 9.1% had said "2" and 18.2 % expressed as "1".

Regarding willingness to contribute to the development of the college/Department, 39.4% of the respondents had expressed "YES", 51.5% expressed "MAY BE' and 9.1% expressed "NO".

About the grievances properly handled at the Department/college, 50% of the respondents had expressed "YES", 46.9% expressed "MAY BE' and 3.1% expressed "NO".

Around 63.6% of the respondents had expressed "Good", 3% expressed "Excellent", 27.3 % had said "Average" and 7% expressed "Poor" for the feedback on the Laboratories & Equipment/Library/Seminar/Reading Room/Computer Facilities/Internet & Wi-Fi/Sports and Cultural facilities/Classrooms.

Relating to the sufficient know-how (both in theory and practice) at VCV, 63.6% of the respondents had expressed "YES", 27.3% expressed "MAY BE' and 9.1% expressed "NO".

About the feedback of the education imparted at VCV useful and relevant in your present job, 54.5% of the respondents had expressed "YES", 36.4% expressed "MAY BE' and 9.1% expressed "NO".

For the feedback on Teaching & Non-Teaching Staff cooperative, 84.8% of the respondents had expressed "YES" and 15.2% expressed "NO".

Relating to the Industry Oriented Projects (if applicable)/Seminars & Workshop/Guest Lectures/Special Training Classes for bridging Industry/Academic gap, 69.7% of the respondents had expressed "Good", 12.1% expressed "Excellent", 3% expressed "Poor" and 15.2% had said "Fair"

Around 48.5% of the respondents expressed "YES" and 51.5% expressed "NO" for the feedback on the ample campus opportunity in Training & Placement (T & P) Cell,

Regarding the Placement Cell providing sufficient off campus placement opportunities, 48.5% of the respondents had expressed "YES" and 51.5% expressed "NO".

About the Career counselling and guidance for higher studies from Placement Cell, 51.5% of the respondents had expressed "YES" and 48.5% expressed "NO".

For the feedback about the invitation to deliver a Guest Lecture/a Special Talk/a Motivational Session for your juniors, 54.5% of the respondents had expressed "YES" and 45.5% expressed "NO".

About joining the Department/College Alumni Association, 72.7% of the respondents had expressed "YES" and 27.3% expressed "NO".

Around 42.4% of the respondents had expressed "YES" and 57.6% expressed "NO" relating to the participation in any Alumni meet as of now organized by your parent department,

About receiving communications from the College/parent department through Mails/ Calls/SMS etc., 48.5% of the respondents had expressed "YES" and 51.5% expressed "NO".

About the Relevance of VCV curriculum in your Job/Need any change in curriculum and syllabi, 51.5% of the respondents had expressed "YES" and 48.5% expressed "NO".

Nearly 81.3% of the respondents had expressed "YES" and 18.3% had expressed "NO" for the feedback on the Improvements in teaching and learning Process,

About the vision for the College/ contribution to the College, 71% of the respondents had expressed "YES" and 29% expressed "NO".

